# DEPARTMENT OF MICROBIOLOGY



University of Delhi South Campus Benito Juarez Road New Delhi-110021

Phone: 011-24119986, ext: 240 e-maíl: mícrosdc@yahoo.co.ín mícrosdc@south.du.ac.ín

(2012-18)

#### **CONTENTS**

S. No.	Topic	Page
1.	Introduction	3
2.	Faculty and Technical Staff	4
3.	Profile of Prof. R. C. Kuhad	5
4.	Profile of Prof. Rani Gupta	6
5.	Profile of Prof. J. S. Virdi	7
6.	Profile of Prof. Swati Saha	8
7.	Profile of Dr. Y. P. Khasa	9
8.	Profile of Dr. Rajeev Kaul	10
9.	Profile of Prof. R. K. Saxena	11
10.	Profile of Prof. T. Satyanarayana	12
11.	Research Projects	13
12.	Publications	14
13.	Edited Books	27
14.	Book chapters	28
15.	Awards and Distinctions	31
16.	Ph.D. theses (2012 onwards)	32
17.	Junior and Senior Research Fellows and Research Associates	35
18.	Student awards	36
19.	Alumni	37

# DEPARTMENT OF MICROBIOLOGY

YEAR OF ESTABLISHMENT : 1984

**DEGREES OFFERED** : Post Graduate (M.Sc. Microbiology)

M.Phil. (Biotechnology) in collaboration

with other Departments of FIAS

Ph.D. (Microbiology)

#### INTRODUCTION

The Department of Microbiology runs a full time two year program leading to the award of Master of Science (M.Sc.) degree in Microbiology. The program includes four semesters of course work including a dissertation during which students are provided training to conduct research. The students are offered courses in Microbial Diversity, Microbial Physiology, Virology, Immunology, Enzymology, Environmental Microbiology, Microbial Pathogenicity, Molecular Biology, Microbial Genetics, Recombinant DNA technology, IndustrialMicrobiology and Food Microbiology. These courses cover both theory classes, as well as rigorous practicals. As a part of their curriculum students deliver seminars on various scientific topics. The second year students are attached to different laboratories headed by the faculty members of the department, where they work on projects under the supervision of the faculty member. At the end of their project duration of six months, they submit a thesis and defend their work in an open viva-voce.

The Department of Microbiology has been participating in the M. Phil. course in Biotechnology which was being jointly run by the Departments of Microbiology, Biochemistry, Biophysics and Genetics. The department also enrolls students for a PhD degree in Microbiology. The faculty in the department currently includes three Professors, and two Assistant Professors. Each faculty member manages and runs his/ her laboratory independently where research is carried out in different areas of basic and applied microbiology. The faculty members have had national as well as international collaborations to develop mutually beneficial scientific interactions. This has also helped our laboratories to develop new technologies diversify our areas of research.

Microbiology'and 'Molecular Biology and Pathogenesis of Microbial Infections'. In the broad area of Industrial, food and environmental microbiology, the specific research interests of the department are in the areas of production of industrially important microbial enzymes, biofuels, bioactive compounds and carbohydrates, metagenomics, structure-function analysis and molecular modification of enzymes, lignocellulose biodegradation, ethanol production from lignocellulose, molecular biology of lignin degradation, carbon sequestration using heterotrophs, bioremediation, gene expression and bioprocess engineering. In the broad area of molecular biology and pathogenesis of microbial infections, the specific areas of research interest include molecular epidemiology of emerging water-borne pathogens like *Yersinia enterocolitica* and *E.coli*, and mechanism of antibiotic resistance with special focus on β-lactamase; understanding host pathogen interactions; microbial genomics and proteomics. The research interests also include investigations into the DNA biology of the protozoan parasite *Leishmaniadonovani*(the causative agent of kala-azar); and using Epstein barr virus, KSHV and Hepatitis C virus as models to investigate viral causes of cancers.

# **FACULTY MEMBERS**

Name	Qualification	Designation	E-mail Address
Prof. R.K. Saxena	M.Sc., Ph.D.	Professor Superannuated in Dec. 2015	rksmicro@yahoo.co.in
Prof. T. Satyanarayana	M.Sc., Ph.D.	Professor Superannuated in June 2016	tsnarayana@gmail.com
Prof. R.C. Kuhad	M.Sc., Ph.D.	Professor	kuhad85@gmail.com
Prof. Rani Gupta	M.Sc., Ph.D.	Professor & currently the Head of the Department	rani.gupta@south.du.ac.in
Prof. J.S. Virdi	M.Sc., Ph.D.	Professor	virdi_dusc@rediffmail.com
Prof. Swati Saha	M.Sc., Ph.D.	Professor	ss5gp@yahoo.co.in
Dr. Amita Gupta	M.Sc., Ph.D.	Assistant Professor Moved to Biochemistry in Nov. 2015	ag0907@yahoo.com
Dr. Y.P. Khasa	M.Sc., Ph.D.	Assistant Professor	yogi110@gmail.com
Dr. Rajeev Kaul	M.Sc., Ph.D.	Assistant Professor	rkaul@south.du.ac.in

# **TECHNICAL STAFF**

Name	Qualification	Designation	E-mail Address
Mrs. Meena Singh	Graduation	Senior Technical Assistant	aneemsingh1@yahoo.com
Mr. Mustafa Hussain	Graduation	Technical Assistant	mustafa.hussain955@gmail.com
Mr. Madan Lal	Matric	Lab Assistant	madanlal5561@gmail.com
Mr.Satish Kumar	Higher Secondary	Lab Attendant	satishkanojia_i4u@yahoo.com
Mr. Akhtar Hussain	Graduation	Lab Attendant	akkymov729@gmail.com
Ms. Rajni	Graduation, Diploma in Microsoft office management	Junior Assistant	rajaniap4@gmail.com

# **Prof. R. C. KUHAD** (currently Vice Chancellor of Central University of Haryana, Mahendragarh)

**AREA OF RESEARCH:** Environmental Microbiology and Biotechnology



#### **RESEARCH ACHIEVEMENTS:**

Pioneering contributions have been made in the field of microbial conversion of lignocellulosic materials, using microorganisms and their enzymes(xylanase, laccase, cellulase and pectinase)into value added products. The processes for production of xylanase and laccase have been developed and both have been evaluated in bleaching of paper pulp at pilot scale. Process for bleaching of paper pulp has been filed for patenting. The process for production of a high level alkaline pectinase for application in bioretting of plant fibers has also been developed. After a long effort of more than two decades, a process for bioconversion of wheat straw in nutritionally rich and digestible animal feed by solid-state fermentation has been developed. The fermented feed produced has been evaluated both *in vitro* and *in vivo* conditions. The evaluation of the feed revealed that the fermented feed was able to replace almost 50% of the concentrate and resulted in higher body weight gain. Over the last decade, we have also been concentrating on thebioconversion of plant materials (lignocellulosics) into bioethanol. Among several interventions during the development of the bioethanol production process, the important one is the generation of high concentration sugar syrup. Using the designed process, the sugar concentration in the syrup was improved up to 5 folds. Recently we have successfully produced laccase and pectinase recombinants. Efforts are being made to study application of laccase in producing pharmaceutical compounds following green ways. Prof. Kuhad has guided 22 Ph.D students during his service to the department.

- 1. Jain, K. K., Kumar, S., Deswal, D., & Kuhad, R. C. (2017). Improved production of thermostable cellulase from *Thermoascus aurantiacus* RCKK by fermentation bioprocessing and its application in the hydrolysis of office waste paper, algal pulp, and biologically treated wheat straw. *Applied Biochemistry and Biotechnology*, 181(2), 784–800.
- 2. Kumar, S., Jain, K. K., Bhardwaj, K. N., Chakraborty, S., & Kuhad, R. C. (2015). Multiple Genes in a single host: Cost-effective production of bacterial laccase (cotA), pectatelyase (pel), and endoxylanase (xyl) by simultaneous expression and cloning in single vector in *E. coli. PloS One*, 10(12), e0144379.
- 3. Kumar, S., Jain, K. K., Singh, A., Panda, A. K., & Kuhad, R. C. (2015). Characterization of recombinant pectatelyase refolded from inclusion bodies generated in *E. coli* BL21 (DE3). *Protein Expression and Purification*, 110, 43-51.
- 4. Deswal, D., Gupta, R., Nandal, P., & Kuhad, R. C. (2014). Fungal pretreatment improves amenability of lignocellulosic material for its saccharification to sugars. *Carbohydrate Polymers*, *99*, 264-269
- 5. Shrivastava, B., Jain, K. K., Kalra, A., & Kuhad, R. C. (2014). Bioprocessing of wheat straw into nutritionally rich and digested cattle feed. *Scientific Reports*, 4, 6360.

#### **Prof. RANI GUPTA**

#### AREA OF RESEARCH: Applied and industrial microbiology



#### **RESEARCH ACHIEVEMENTS:**

Prof. Rani Gupta's laboratory has been studying enzymes of industrial importance such as proteases, lipases and amylases. Her lab has identified a novel bifunctional keratinase enzyme from *Bacillus licheniformis*, and characterized it in detail. Its applicability for rapid conversion of chicken feather to feather meal has been documented. It has also been used as an ungual enhancer to prepare an enzyme based formulation for increased drug permeation to nail plate. In addition, biochemical and molecular characterization of keratinases from *Bacillus pumilus* have also been documented. Chitin conjugates of the same have been demonstrated to degrade prion like protein, Sup 35NM under ambient conditions. Molecular characterization of keratinases from *Bacillus* sp. have also been done to establish the effect of pro-sequence on thermostability and substrate specificity of enzyme. Further, a novel keratinase from *Pseudomonas aeruginosa*has also been documented for the first time. Redox mechanism underlying the degradation of recalcitrant proteins has been deciphered. Coupled action of  $\gamma$ -glutamyltranspeptidase-glutathione and keratinase has been shown to effectively degrade feather and Sup 35NM. In addition to the above, novel yeast lipases have been described. Six lipases from *Yarrowialipolytica* have been characterized in detail. Lipase genes from *Trichosporon* sp. have also been isolated, sequenced and characterized for the first time. Prof. Gupta has guided 15 Ph.D students to date.

- 1. Bindal, S., Sharma, S., Singh, T. P., & Gupta, R. (2017). Evolving transpeptidase and hydrolytic variants of gamma-glutamyl transpeptidase from *Bacillus licheniformis* by targeted mutations of conserved residue Arg109 and their biotechnological relevance. *Journal of Biotechnology*, 249, 82-90.
- 2. Saini, M., Bindal, S., & Gupta, R. (2017). Heterologous expression of gamma-glutamyl transpeptidase from *Bacillus atrophaeus* GS-16 and its application in the synthesis of gamma-d-glutamyl-l-tryptophan, a known immunomodulatory peptide. *Enzyme and Microbial Technology*, 99, 67-76.
- 3. Singh, Y., & Gupta, R. (2016). Novel S-enantioselective lipase TALipB from *Trichosporon asahii* MSR54: Heterologous expression, characterization, conformational stability and homology modeling. *Enzyme and Microbial Technology*, 83, 29-39.
- 4. Kumari, A., Baronian, K., Kunze, G., & Gupta, R. (2015). Extracellular expression of YlLip11 with a native signal peptide from *Yarrowia lipolytica* MSR80 in three different yeast hosts. *Protein Expression and Purification*, 110, 138-144.
- 5. Syal, P., & Gupta, R. (2015). Cloning, expression, and biochemical characterization of an enantioselective lipase, YLIP9, from *Yarrowia lipolytica* MSR80. *Applied Biochemistry and Biotechnology*, 176(1), 110-124.

#### Prof. J.S. VIRDI

#### AREA OF RESEARCH: Microbial genomics and AMR diagnostics



#### **RESEARCH ACHIEVEMENTS:**

Yersinia enterocolitica isan important food- & water-borne enteric pathogen. The major objective of Prof. Virdi's research has been to understand public health significance of Y. enterocolitica in India, following first outbreak in Tamil Nadu in 1996. Epidemiological studies carried out in Prof. Virdi's laboratory have unequivocally shown presence of this enteric pathogen in India. Y. enterocolitica has been detected in wastewater, river water, pork, pigs (reservoir) and diarrheic human patients. All strains from India have been authenticated by WHO Yersinia Reference Lab at Pasteur Institute (Paris). Notable among Indian strains are serotypes O: 6,30 and O: 6,30-6,31 which have been reported to be associated with outbreaks of gastroenteritisin other parts of the world. The Indian strains showed unique antibiotic resistance profile, variable expression of  $\beta$ - lactamase and resistance to arsenite. The study of the pathogenicity-related genes showed that Indian strains harbored enterotoxin genes. Molecular characterization using variable number tandem repeats (VNTRs), 16S-23S intergenic spacer region-PCR, repetitive genomic elements (REP/ ERIC)-based genotyping revealed that only two clonal groups of Y. enterocolitica were prevalent in India. The distribution of several virulence-associated genes correlated well with the clonal groups rather than the source of isolation. Genomic analysis using VNTRs, multilocus restriction typing (MLRT) & multilocus enzyme electrophoresis (MLEE) revealed that clinical strains of Y. enterocolitica originated from environmental strains by genetic change and adaptation. These studies also showed that the Indian and the European strains have been evolving differently. Current work is focused on delineating further genomic differences between clinical and nonclinical strains by suppression subtractive hybridization (SSH) and immune response to the two clonal groups identified. Further work is also focused on understanding molecular epidemiology and evolution of Yersinia enterocolitica using mutilocus sequence typing (MLST) and whole genome sequencing. Prof. Virdi has guided 12 Ph.D students to date.

- 1. Singh, N.S., Singhal, N., and Virdi, J.S. (2018). Genetic environment of *bla*<sub>TEM-1</sub>, *bla*<sub>CTX-M-15</sub>, *bla*<sub>CMY-42</sub> and characterization of integrons of *Escherichia coli* isolated from an Indian urban aquatic environment. *Frontiers in Microbiology*, 9, 382.
- 2. Kaushik, M., Kumar, S., Kapoor, R.K., Virdi, J.S., and Gulati, P. (2017). Integrons in Enterobacteriaceae: diversity, distribution and epidemiology. *International Journal of Antimicrobial Agents*. 51, 167-176.
- 3. Bajaj, P., Singh, N.S., and Virdi, J.S. (2016). *Escherichia coli*β-lactamases: What really matters. *Frontiers in Microbiology*, 7, 417.
- 4. Bajaj, P., Kanaujia, P.K., Singh, N.S., Sharma, S., Kumar, S., and Virdi, J.S. (2016). Quinolone coresistance in ESBL- or AmpC-producing *Escherichia coli* from an Indian urban aquatic environment and their public health implications. *Environmental Science and Pollution Research*, 23, 1954-9.
- 5. Singhal, N., Kumar, M., Kanaujia, P.K., and Virdi, J.S. (2015). MALDI-TOF mass spectrometry: an emerging technology for microbial identification and diagnosis. *Frontiers in Microbiology* 6, 791.

#### **Prof. SWATI SAHA**

AREA OF RESEARCH: Molecular microbiology of protozoans



#### **RESEARCH ACHIEVEMENTS:**

Eukaryotic DNA replication involves the licensing and activation of multiple origins. Origins are licensed by the assembly of pre-replication complexes (pre-RCs) in G1 phase, by the ordered loading of multiple proteins. At G1/S, pre-RCs are transformed into pre-initiation complexes, and in S phase DNA synthesis commences. The components of pre-RCs are conserved from yeast to mammals, with the basic mechanisms of DNA replication being similar. However, based on the annotated genome sequences while the replication machinery of trypanosomatid nuclear DNA appears to largely resemble that of higher eukaryotes, several key players are absent. The long term goal of the lab is to use the orthologs of known replication proteins to fish out the Leishmania specific players, which may serve as sites for therapeutic interventions. The three proteins we have initially focused on are ORC1, MCM4, and PCNA. The genes for these proteins have been cloned, antibodies raised to the recombinant proteins, and their expression patterns in Leishmania analyzed at different stages of the organism's life cycle as well as cell cycle. We have demonstrated the existence of replication factories in Leishmania, and shown that PCNA can be used as a marker for these replication factories. We are also actively engaged in investigating the role of various histone modifications in Leishmania biology. We have begun with targeting histone acetylations, which have been shown to regulate replication, transcription and repair in higher eukaryotes. The work from our lab has identified three histone acetyltransferases targeting histone H4 and their roles in modulating the parasite's cellular processes have been deciphered. Prof. Saha has guided 5 Ph.D students to date.

- 1. Chandra U, Yadav A, Kumar D, Saha S (2017). Cell cycle stage-specific transcriptional activation of cyclins mediated by HAT2-dependent H4K10 acetylation of promoters in *Leishmania donovani*. *PLoS Pathog*. Sep 22;13(9):e1006615
- 2. Yadav, A., Chandra, U., & Saha, S. (2016). Histone acetyltransferase HAT4 modulates navigation across G2/M and re-entry into G1 in *Leishmania donovani*. *Scientific Reports*, *6*, 27510.
- 3. Goswami, K., Arora, J., & Saha, S. (2015). Characterization of the MCM homohexamer from the thermoacidophilic euryarchaeon *Picrophilus torridus*. *Scientific Reports*, 5:9057.
- 4. Kumar, D., & Saha, S. (2015). HAT3-mediated acetylation of PCNA precedes PCNA monoubiquitination following exposure to UV radiation in *Leishmania donovani*. *Nucleic Acids Research*, *43*(11), 5423-5441.
- 5. Arora, J., Goswami, K., & Saha, S. (2014). Characterization of the replication initiator Orc1/Cdc6 from the Archaeon *Picrophilus torridus*. *Journal of Bacteriology*, *196*(2), 276-286.

#### Dr. YOGENDER PAL KHASA

**AREA OF RESEARCH:** Bioprocess Engineering and Industrial Biotechnology



#### **RESEARCH ACHIEVEMENTS:**

Dr. Khasa's laboratory is focused on the large scale production of various proteins of therapeutic importance for clinical applications. The genes encoding asparaginase, scFvs, hTNF-α, hG-CSF, hGM-CSF, hIL-3, hIL-7 and streptokinase have been cloned and expressed in two heterologous systems: *E. coli* and *Pichia pastoris*. Expression studies using different signal sequences and fusion partners resulted in the soluble expression of these proteins. Expression in *Pichia* permitted scale- up in a 5L bioreactor under optimized parameters that helped in achieving upto 300 g/L cell biomass (WCW). The large scale recovery of these biomolecules has been established with their subsequent testing for biological activity using cell culture experiments. The indigenous production process of ULP1 protease has been successfully developed to reduce the overall manufacturing cost of recombinant proteins in soluble form. The bioprocess optimization of therapeutically important recombinant proteins such as streptokinase, hIL-3 and hIL-7 was carried out using the 5L bioreactor, where gram level production of these molecules has been obtained. As long-term goal, we are working towards a comprehensive technology development for these proteins for commercial applications. Dr. Khasa has guided 2 Ph.D students to date.

- 1. Dagar VK, Adivitiya, and Khasa YP (2018) "Combined effect of gene dosage and process optimization strategies on high-level production of recombinant human Interleukin-3 (hIL-3) in *Pichia pastoris* fedbatch culture" *International Journal of Biological Macromolecules*, 108:999-1009.
- 2. Adivitiya, and Khasa YP (2017) "The evolution of recombinant thrombolytics: Current status and future directions." *Bioengineered*8(4):331-358.
- 3. Dagar, V. K., Adivitiya, Devi, N., & Khasa, Y. P. (2016). Bioprocess development for extracellular production of recombinant human interleukin-3 (hIL-3) in *Pichia pastoris*. *Journal of Indusrial Microbiology and Biotechnology*, 43(10), 1373-1386.
- 4. Devi, N., Adivitiya, & Khasa, Y. P. (2016). A combinatorial approach of N-terminus blocking and codon optimization strategies to enhance the soluble expression of recombinant hIL-7 in *E. coli* fed-batch culture. *Applied Microbiology and Biotechnology*, 100(23), 9979-9994.
- 5. Adivitiya, Dagar, V. K., Devi, N., & Khasa, Y. P. (2016). High level production of active streptokinase in *Pichia pastoris* fed-batch culture. *International Journal of Biological Macromolecules*, 83, 50-60.

#### Dr. RAJEEV KAUL

### **AREA OF RESEARCH**: Tumor Virology



#### **RESEARCH ACHIEVEMENTS:**

Our lab is presently working to study biology of cancers mediated by viruses. Tumor viruses have provided relatively simple genetic systems, which can be manipulated for understanding the molecular mechanisms of the cellular transformation process. A growing body of information in the tumor virology field provides several prospects for rationally targeted therapies. However, further research is needed to better understand the multiple mechanisms utilized by these viruses in cancer progression in order to develop therapeutic strategies. The major focus of our lab is to investigate virus host interactions using various tools including cell culture system and mice models. Primarily, we study two human tumor associated viruses, one Epstein Barr Virus (EBV) and other Hepatitis C Virus (HCV). In particular, we are using genetic, genomic, proteomic and biochemical approaches to identify viral pathways involved in these cellular events to develop mechanistic models for transformation by viruses. Tumor associated viruses provide a unique opportunity to understand the role played by viral proteins in transformation and to identify pathways critical for tumorigenesis and metastasis. A clear understanding of the pathways most critically involved in tumor formation and progression and the consequences of altered cell behavior in the tissue microenvironments will provide nuggets of information which will help us in formulating better therapeutic approaches. It is likely that a combination of therapeutic agents targeting multiple signal transduction pathways will be needed for maximum therapeutic benefits. Our lab is presently working to study biology of cancers mediated by viruses. Tumor viruses have provided relatively simple genetic systems, which can be manipulated for understanding the molecular mechanisms of the cellular transformation process. A growing body of information in the tumor virology field provides several prospects for rationally targeted therapies. However, further research is needed to better understand the multiple mechanisms utilized by these viruses in cancer progression in order to develop therapeutic strategies. In particular, we are using genetic, genomic, proteomic and biochemical approaches to identify viral pathways involved in these cellular events to develop mechanistic models for transformation by viruses. Dr. Kaul has guided 2 Ph.D students to date.

- 1. Khera L., Paul C., & Kaul R. (2018). Hepatitis C Virus mediated metastasis in hepatocellular carcinoma as a therapeutic target for cancer management. *Current Drug Metabolism* Vol 19
- 2. Khera L., Paul C., & Kaul R. (2017). Hepatitis C Virus E1 protein promotes cell migration and invasion by modulating cellular metastasis suppressor Nm23-H1. *Virology*, 506:110-120.
- 3. Gandhi, J., Khera, L., Gaur, N., Paul, C., & Kaul, R. (2017). Role of modulator of inflammation cyclooxygenase-2 in gammaherpesvirus mediated tumorigenesis. *Frontiers in Microbiology*, 8, 538.
- 4. Gandhi, J., Gaur, N., Khera, L., Kaul, R., & Robertson, E. S. (2015). COX-2 induces lytic reactivation of EBV through PGE2 by modulating the EP receptor signaling pathway. *Virology*, 484, 1-14.
- 5. Gaur, N., Gandhi, J., Robertson, E. S., Verma, S. C., & Kaul, R. (2015). Epstein–Barr virus latent antigens EBNA3C and EBNA1 modulate epithelial to mesenchymal transition of cancer cells associated with tumor metastasis. *Tumor Biology*, *36*(4), 3051-3060.

# Prof. R.K.SAXENA (Superannuated in Dec. 2015)

**AREA OF RESEARCH:** Applied and Industrial Microbiology



#### **RESEARCH ACHIEVEMENTS:**

Dr. R. K. Saxena, Professor of Microbiology Department, is an industrial microbiologist and fermentation technologist. He has been working in the field of Microbiology for almost thirty nine years and has developed expertise in the fields of industrial production of enzymes, biofuels, sugar alcohols, diols etc. Besides this he has an expertise in the field of microbial physiology, biochemistry and regulation, biomining and membrane regulation and their respective utilities. Dr. Saxena has developed many technologies of industrial enzymes, like lipases (for detergent & leather industries), proteases (rennets {for cheese industry}} and alkaline proteases {for dehairing of skins and hides for leather industry}}, amylases (textile industry), tannases (tea industry), asparaginases (pharmaceutical industries), nitrilases (textile industry), laccases (pulp & paper industry) and chitinases (for animal feed) etc. He has expertise in both aerobic and anaerobic fermentation processes which are used in the production on industrially important organic acids such as succinic, citric, shikimic and lactic acid. He has worked and developed the process for the production of xylitol &erythritol (a zero calorie sweetener), which finds its use as sugar substitute and in the treatment of dental caries. Recently, Dr Saxena has developed technology of bacterial cellulose production which finds applications in various industrial sectors including medical where this can be used in making artificial skin, wound dressingsetc.

Dr. Saxena has had collaborations with national industries like TATA, Reliance, Aditya Birla Group, and Ranbaxy. Dr. Saxena has completed more than twenty three research projects financially supported both from Government (DBT, DST, CSIR, DAE, MNRE, ICMR and MFPI) and industries like TATA, Reliance and Maharishi Ayurveda Products (MAP). Till date, Dr. Saxena has published more than 167 research papers in peer reviewed journals. For his contributions to the field several awards have been conferred on him. Prof. Saxena has guided 26 Ph.D students during his service to the department.

- Saran, S., Mukherjee, S., Dalal, J., & Saxena, R. K. (2015). High production of erythritol from *Candida sorbosivorans* SSE-24 and its inhibitory effect on biofilm formation of *Streptococcus mutans*. *Bioresource Technology*, 198, 31-38.
- Kumar, V., Jahan, F., Kameswaran, K., Mahajan, R. V., & Saxena, R. K. (2014). Eco-friendly methodology
  for efficient synthesis and scale-up of 2-ethylhexyl-p-methoxycinnamate using *Rhizopusoryzae* lipase and its
  biological evaluation. *Journal of Industrial Microbiology & Biotechnology*, 41(6), 907-912.
- 3. Mahajan, R. V., Kumar, V., Rajendran, V., Saran, S., Ghosh, P. C., & Saxena, R. K. (2014). Purification and characterization of a novel and robust L-asparaginase having low-glutaminase activity from *Bacillus licheniformis: in vitro* evaluation of anti-cancerous properties. *PloS One*, *9*(6), e99037.
- 4. Yadav, S., Rawat, G., Tripathi, P., & Saxena, R. K. (2014). Dual substrate strategy to enhance butanol production using high cell inoculum and its efficient recovery by pervaporation. *Bioresource Technology*, 152, 377-383.
- Mahajan, R. V., Saran, S., Saxena, R. K., & Srivastava, A. K. (2013). A rapid, efficient and sensitive plate assay for detection and screening of l-asparaginase-producing microorganisms. FEMS Microbiology Letters, 341(2), 122-126.

# Prof. T. SATYANARAYANA (Superannuated in June 2016)

**AREA OF RESEARCH:** Applied and Industrial Microbiology



#### **RESEARCH ACHIEVEMENTS:**

Dr. T. Satyanarayana, Professor of Microbiology Department, is an industrial microbiologist and environmental microbiologist. As part of his research, an ideal starch saccharification process has been developed by using thermostable α-amylase, amylopullulanase and glucoamylase of Geobacillusthermoleovorans Thermonucorindicae-seudaticae. The genes encoding various starch hydrolyzing enzymes have been cloned, characterized and found useful in starch saccharification and bread making. Additionally, xylanolytic enzymes of Geobacillusthermoleovorans, G. thermodenitrificans and Bacillus halodurans have been produced and characterized, and the genes encoding the enzymes have been cloned and expressed. They have been useful in hydrolyzing xylan component of agro-residues and in pulp bleaching. A metagenomicxylanase has also been cloned and expressed similarly. Phytases of the unconventional yeast Pichiaanomala and thermophilicmould Sporotrichum thermophile have been produced and characterized. The phytases are useful as food and feed additives in poultry and aquaculture, dephytinizing soymilk, wheat flour and seed cakes, and in promoting plant growth. The genes encoding phytases have been cloned, expressed and characterized.

Prof. Satyanarayana has also investigated enzymes involved in carbon sequestration. Carbonic anhydrase of *Bacillus pumilus* and *Bacillus halodurans* have been produced, characterized and shown to be useful in carbon sequestration. The genes encoding the enzyme have been cloned and sequenced. A novel psychrotolerant strain of *Bacillus* was isolated from a soil sample collected from Leh and described as *Bacillus lehensis* sp. nov. This is a source of cold tolerant alkaline protease which is useful as a detergent additive, in silk fibre degumming and silver recovery from used x-ray films. Prof. Satyanarayana has guided 30 Ph.D students during his service to the department.

- 1. Faridi, S., & Satyanarayana, T. (2016). Novel alkalistable alpha-carbonic anhydrase from the polyextremophilic bacterium bacillus halodurans: characteristics and applicability in flue gas CO sequestration. *Environmental Science and Pollution Research*, 23(15), 15236-15249.
- Kumari, A., Satyanarayana, T., & Singh, B. (2016). Mixed substrate fermentation for enhanced phytase production by thermophilic mould *Sporotrichum thermophile* and its application in beneficiation of poultry feed. *Applied Biochemistry and Biotechnology*, 178, 197-210.
- 3. Mehta, D., & Satyanarayana, T. (2015). Structural elements of thermostability in the maltogenic amylase of *Geobacillus thermoleovorans. International Journal of Biological Macromolecules*, 79, 570-576.
- 4. Nisha, M., & Satyanarayana, T. (2015). The role of N1 domain on the activity, stability, substrate specificity and raw starch binding of amylopullulanase of the extreme thermophile *Geobacillus thermoleovorans*. *Applied Microbiology and Biotechnology*, 99(13), 5461-5474.
- Mehta, D., & Satyanarayana, T. (2014). Domain C of thermostable α-amylase of Geobacillus thermoleovorans mediates raw starch adsorption. Applied Microbiology and Biotechnology, 98(10), 4503-4519.

# **RESEARCH PROJECTS (2012-2018):**

Title	Faculty	Year of sanction	Grant (in lakhs)	Funding Agency
Resistance-genes-array based rapid detection of antimicrobial resistance and algorithm driven therapy	Prof. J.S.Virdi	2017	12.90	BIRAC- DBT
Engineering <i>Pichia pastoris</i> to address catabolite repression and methanol usage for AOX-1 guided expression	Prof. Rani Gupta	2017	49.54	DBT
Understanding the molecular basis of peste-des-petits ruminants virus mediated host immune modulation for development of next generation vaccine	Dr. Rajeev Kaul	2017	58.00	ICAR
Investigation of the roles of GNAT-family histone acetyltransferases Elp3a and Elp3b in the protozoan <i>Leishmania donovani</i>	Prof. Swati Saha	2016	67.82	DBT
Investigating DNA replication protein Cdc45 in <i>Leishmania</i>	Prof. Swati Saha	2015	49.50	DST
Molecular Surveillance of animal viral pathogens prevalent in Leh-Ladakh region	Dr. Rajeev Kaul	2015	9.83	DRDO
Genome wide survey of lipases from <i>Yarrowia lipolytica</i> : cloning, expression, biochemical characterization and applications	Prof. Rani Gupta	2014	44.43	DBT
Production of recombinant phytase of Sporotrichum thermophile	Prof. Tulasi Satyanarayana	2013	23.25	DBT
Diversity of carboxidotrophicactinobacteria in Manipur	Prof. Tulasi Satyanarayana	2013	30.65	DBT
Development of seaweed biorefinery and pilot demonstration of Bioethanol production	Prof. R.C. Kuhad	2013	34.47	DBT
Development of pretreatment strategies and bioprocess for improved production of cellulolytic enzymes and ethanol from crop byproduct for demonstration at pilot plant	Prof. R.C. Kuhad	2013	148.47	MNRE
Optimization of cellulase production from <i>Thermoascus aurantiacus</i> RCK 2011, a thermophilic fungus and its application in cellulose hydrolysis	Prof. R.C. Kuhad	2013	10.51	UGC

Production of recombinant phytase of Sporotrichum thermophile	Prof. Tulasi Satyanarayana	2013	23.25	DBT
Bioprocess development of recombinant therapeutics in <i>Pichia pastoris</i> :Human Interleukin-3 (hIL-3) as a model system	Dr. Y. P. Khasa	2013	51.59	DBT
Cloning and expression of cell-bound phytaseencoding gene of <i>P. anomala</i> in <i>Pichia pastoris</i>	Prof. Tulasi Satyanarayana	2012	13.27	UGC
Production, characterization and applicability of acidic amylase of <i>Bacillus acidicola</i> TSAS 1	Prof. Tulasi Satyanarayana	2012	33.31	DST
Joint Indo-Finland RFBR - Butanol from sustainable sources	Prof. R.K.Saxena	2012	34.12	DST
Joint Indo-Russian enzymatic transformation of Fucodians as a base for drug design, structural and functional investigations from Indian and Russian seaweeds	Prof. R.K.Saxena	2012	22.00	DST
Hepatitis C Virus & expression of cox-2	Dr. Rajeev Kaul	2012	55.00	DBT
Viral metagenomics	Dr. Rajeev Kaul	2012	40.00	DST
Generations of EBV transformed LCLs of diverse origin	Dr. Rajeev Kaul	2012	14.00	UGC
Functional characterization of histone acetyltransferases HAT2 and HAT3 in the protozoan parasite <i>Leishmania donovani</i>	Prof. Swati Saha	2012	62.00	DBT
Functional characterization of histone acetylases HAT4 in <i>Leishmania donovani</i>	Prof. Swati Saha	2012	27.00	CSIR
Bioprocess optimization of human granulocyte macrophage colony Stimulating Factor (hGM-CSF) expression in Escherichia coli	Dr. Y.P.Khasa	2012	25.00	DST
Bioprocess optimization of scFv production against hGM-CSF in methylotrophic yeast, <i>Pichia pastoris</i>	Dr. Y.P.Khasa	2012	8.45	UGC
Comparative genomics of $\beta$ -lactamase genes including <i>in-silico</i> analysis to identify sequences for $\beta$ -lactamase inhibitors	Prof. J.S.Virdi	2012	35.00	ICMR
Utilization of peptidomimetics to design small molecules from a novel P1 peptide, their interaction with beta amyloid oligomers by <i>in-silico</i> and <i>in-vitro</i> approaches, and its efficiency in clearing beta amyloid load by <i>ex vivo</i> model of Alzheimer's disease	Prof. Rani Gupta	2012	22.00	DBT- BIRAC
Characterization of the DNA replication proteins Cdc6/ORC1 and MCM in the	Prof. Swati Saha	2011	39.00	DST

archaeon Picrophilus torridus				
Cloning expression and bioprocess optimization of recombinant human interleukin-7 (hIL-7) in methylotrophic yeast <i>Pichia Pastoris</i>	Dr.Y.P.Khasa	2011	30.50	DBT
Mechanism of EBV latency control by inflammation	Dr. Rajeev Kaul	2011	40.00	DBT
Enzymatic synthesis of Theanine: A nutraceutical using microbialγ-glutamyl transpeptidase	Prof. Rani Gupta	2010	23.00	MoFPI
Keratinase from <i>Bacillus pumilus</i> for degradation of recalcitrant proteins: Process optimization and Biochemical	Prof. Rani Gupta	2010	29.00	DBT
Biochemical and molecular characterization of and enantioselective lipase from <i>Trichosporan ashaii</i> MSR-54	Prof. Rani Gupta	2010	21.83	CSIR

# EXTERNAL FUNDING SOURCES FOR RESEARCH AND GRANT AMOUNT

Name of the funding Agencies:	Total
	sanctioned
	(in lakhs)
Department of Biotechnology (DBT)	524.81
Department of Science and Technology (DST)	242.93
University Grant Commission (UGC)	46.23
Council of Scientific and Industrial Research (CSIR)	48.83
Ministry of Food Processing Industries (MoFPI)	23.00
Indian Council of Medical Research (ICMR)	35.00
Indian Council of Agricultural Research (ICAR)	58.00
Ministry of New and Renewable Energy (MNRE)	148.47
Defence Research and Development Organization	9.83
UGC-SAP	66.75
DU-DST PURSE grant	200.00
TOTAL	1403.85

# **PUBLICATIONS (2012 ONWARDS):**

#### 2018

Singh, N.S., Singhal, N., and Virdi, J.S. (2018). Genetic environment of *bla*<sub>TEM-1</sub>, *bla*<sub>CTX-M-15</sub>, *bla*<sub>CMY-42</sub> and characterization of integrons of *Escherichia coli* isolated from an Indian urban aquatic environment. *Frontiers in Microbiology*, 9, 382.

Dagar VK, Adivitiya, and Khasa YP (2018) "Combined effect of gene dosage and process optimization strategies on high-level production of recombinant human Interleukin-3 (hIL-3) in *Pichia pastoris* fed-batch culture" *International Journal of Biological Macromolecules*, 108:999-1009.

Khera L., Paul C., & Kaul R. (2018). Hepatitis C Virus mediated metastasis in hepatocellular carcinoma as a therapeutic target for cancer management. *Current Drug Metabolism* Vol 19

#### 2017

Kaushik, M., Kumar, S., Kapoor, R.K., Virdi, J.S., and Gulati, P. (2017).Integrons in Enterobacteriaceae: diversity, distribution and epidemiology. *International Journal of Antimicrobial Agents*. 51, 167-176.

Chandra U, Yadav A, Kumar D, Saha S (2017). Cell cycle stage-specific transcriptional activation of cyclins mediated by HAT2-dependent H4K10 acetylation of promoters in *Leishmania donovani*. *PLoS Pathog.* Sep 22;13(9):e1006615

Khera L., Paul C., & Kaul R. (2017). Hepatitis C Virus E1 protein promotes cell migration and invasion by modulating cellular metastasis suppressor Nm23-H1. *Virology*, 506:110-120.

Bindal, S., & Gupta, R. (2017). Hyperproduction of gamma-glutamyl transpeptidase from *Bacillus licheniformis* ER15 in the presence of high salt concentration. *Preparative Biochemistry and Biotechnology*, 47(2), 163-172.

Jain, K. K., Kumar, S., Deswal, D., & Kuhad, R. C. (2017). Improved production of thermostable cellulase from *Thermoascus aurantiacus* RCKK by fermentation bioprocessing and its application in the hydrolysis of office waste paper, algal pulp, and biologically treated wheat straw. *Applied Biochemistry and Biotechnology*, 181(2), 784–800.

Malhotra, S., Singh, S., Rana, N., Tomar, S., Bhatnagar, P., Gupta, M., Kuhad R.C. & Richards, N. G. J. (2017). Chemoenzymatic synthesis, nanotization and anti-Aspergillus activity of optically enriched fluconazole analogues. *Antimicrobial Agents and Chemotherapy*, 61 (8) 273.

Bindal, S., Sharma, S., Singh, T. P., & Gupta, R. (2017). Evolving transpeptidase and hydrolytic variants of gamma-glutamyl transpeptidase from *Bacillus licheniformis* by targeted mutations of

conserved residue Arg109 and their biotechnological relevance. *Journal of Biotechnology*, 249, 82-90.

Dagar, V. K., Adivitiya, & Khasa, Y. P. (2017). High-level expression and efficient refolding of therapeutically important recombinant human Interleukin-3 (hIL-3) in *E. coli. Protein Expression and Purification*, 131, 51-59.

Gandhi, J., Khera, L., Gaur, N., Paul, C., & Kaul, R. (2017). Role of modulator of inflammation cyclooxygenase-2 in gammaherpesvirus mediated tumorigenesis. *Frontiers in Microbiology*, 8, 538.

Kumari, S., Pal, R. K., Gupta, R., & Goel, M. (2017). High resolution X-ray diffraction dataset for *Bacillus licheniformis* gamma glutamyl transpeptidase-acivicin complex: SUMO-tag renders high expression and solubility. *Protein Journal*, 36(1), 7-16.

Saini, M., Bindal, S., & Gupta, R. (2017). Heterologous expression of gamma-glutamyl transpeptidase from *Bacillus atrophaeus* GS-16 and its application in the synthesis of gamma-d-glutamyl-l-tryptophan, a known immunomodulatory peptide. *Enzyme and Microbial Technology*, 99, 67-76.

Syal, P., Verma, V. V., & Gupta, R. (2017). Targeted mutations and MD simulations of a methanol-stable lipase YLIP9 from *Yarrowia lipolytica* MSR80 to develop a biodiesel enzyme. *International Journal of Biological Macromolecules*, 104(Pt A), 78-88.

#### 2016

Adivitiya, Dagar, V. K., Devi, N., & Khasa, Y. P. (2016). High level production of active streptokinase in *Pichia pastoris* fed-batch culture. *International Journal of Biological Macromolecules*, 83, 50-60.

Bajaj, P., Kanaujia, P. K., Singh, N. S., Sharma, S., Kumar, S., & Virdi, J. S. (2016). Quinolone coresistance in ESBL- or AmpC-producing *Escherichia coli* from an Indian urban aquatic environment & their public health implications. *Environmental Science and Pollution Research*, 23, 1954-1959.

Bajaj, P., Singh, N. S., & Virdi, J. S. (2016). *Escherichia coli* beta-Lactamases: what really matters. *Frontiers in Microbiology*, 7, 417.

Baliyan, A., Sital, S., Tiwari, U., Gupta, R., & Sharma, E. K. (2016). Long period fiber grating based sensor for the detection of triacylglycerides. *BiosensBioelectron*, 79, 693-700.

Bhardwaj, K. N., Jain, K. K., Kumar, S., & Kuhad, R. C. (2016). Microbiological analyses of traditional alcoholic beverage (chhang) and its starter (balma) prepared by bhotiya tribe of UttarakhandIndia. *Indian Journal of Microbiology*, *56*, 28-34.

Bindal, S., & Gupta, R. (2016). Thermo- and salt-tolerant chitosan cross-linked gamma-glutamyl transpeptidase from *Bacillus licheniformis* ER15. *International Journal of Biological Macromolecules*, 91, 544-553.

Dagar, V. K., Adivitiya, Devi, N., & Khasa, Y. P. (2016). Bioprocess development for extracellular production of recombinant human interleukin-3 (hIL-3) in *Pichia pastoris*. *Journal of Indusrial Microbiology and Biotechnology*, 43(10), 1373-1386.

- Devi, N., Adivitiya, & Khasa, Y. P. (2016). A combinatorial approach of N-terminus blocking and codon optimization strategies to enhance the soluble expression of recombinant hIL-7 in *E. coli* fedbatch culture. *Applied Microbiology and Biotechnology*, 100(23), 9979-9994.
- Faridi, S., & Satyanarayana, T. (2016). Novel alkalistable alpha-carbonic anhydrase from the polyextremophilic bacterium bacillus halodurans: characteristics and applicability in flue gas CO sequestration. *Environmental Science and Pollution Research*, 23(15), 15236-15249.
- Kumari, A., Satyanarayana, T., & Singh, B. (2016). Mixed substrate fermentation for enhanced phytase production by thermophilic mould *Sporotrichum thermophile* and its application in beneficiation of poultry feed. *Applied Biochemistry and Biotechnology*, 178, 197-210.
- Nisha, M., & Satyanarayana, T. (2016). Characteristics, protein engineering and applications of microbial thermostable pullulanases and pullulan hydrolases. *Applied Microbiology and Biotechnology*, 100(13), 5661-5679.
- Parashar, D., & Satyanarayana, T. (2016). A chimeric α-amylase engineered from *Bacillus acidicola* and *Geobacillus thermoleovorans* with improved thermostability and catalytic efficiency. *Journal of Industrial Microbiology & Biotechnology*, 43(4), 473-484.
- Ranjan, B., & Satyanarayana, T. (2016). Recombinant HAP phytase of the thermophilic mold *Sporotrichum thermophile*: Expression of the codon-optimized phytase gene in *Pichia pastoris* and applications. *Molecular Biotechnology*, 58(2), 137-147.
- Singh, B., Poças-Fonseca, M. J., Johri, B. N., & Satyanarayana, T. (2016). Thermophilic molds: Biology and applications. *Critical Reviews in Microbiology*, 42(6), 985-1006.
- Singh, Y., Gupta, N., Verma, V. V., Goel, M., & Gupta, R. (2016). Selective disruption of disulphide bonds lowered activation energy and improved catalytic efficiency in TALipB from *Trichosporon asahii* MSR54: MD simulations revealed flexible lid and extended substrate binding area in the mutant. *Biochemical and Biophysical Research Communications*, 472(1), 223-230.
- Singh, Y., & Gupta, R. (2016). Novel S-enantioselective lipase TALipB from *Trichosporon asahii* MSR54: Heterologous expression, characterization, conformational stability and homology modeling. *Enzyme and Microbial Technology*, 83, 29-39.
- Singhal, N., Kumar, M., & Virdi, J. S. (2016). MALDI-TOF MS in clinical parasitology: applications, constraints and prospects. *Parasitology*, 143(12), 1491-1500.
- Singhal, N., Kumar, M., & Virdi, J. S. (2016). Resistance to amoxicillin-clavulanate and its relation to virulence-related factors in *Yersinia enterocolitica* biovar 1A. *Indian Journal of Medical Microbiology*, 34(1), 85.
- Yadav, A., Chandra, U., & Saha, S. (2016). Histone acetyltransferase HAT4 modulates navigation across G2/M and re-entry into G1 in *Leishmania donovani*. *Scientific Reports*, 6, 27510.

#### 2015

Bajaj, P., Singh, N. S., Kanaujia, P. K., & Virdi, J. S. (2015). Distribution and molecular characterization of genes encoding CTX-M and AmpC β-lactamases in *Escherichia coli* isolated from an Indian urban aquatic environment. *Science of The Total Environment*, 505, 350-356.

- Gandhi, J., Gaur, N., Khera, L., Kaul, R., & Robertson, E. S. (2015). COX-2 induces lytic reactivation of EBV through PGE2 by modulating the EP receptor signaling pathway. *Virology*, 484, 1-14.
- Gaur, N., Gandhi, J., Robertson, E. S., Verma, S. C., & Kaul, R. (2015). Epstein–Barr virus latent antigens EBNA3C and EBNA1 modulate epithelial to mesenchymal transition of cancer cells associated with tumor metastasis. *Tumor Biology*, 36(4), 3051-3060.
- Goswami, K., Arora, J., & Saha, S. (2015). Characterization of the MCM homohexamer from the thermoacidophilic euryarchaeon *Picrophilus torridus*. *Scientific Reports*, 5.
- Gupta, R., Kumari, A., Syal, P., & Singh, Y. (2015). Molecular and functional diversity of yeast and fungal lipases: their role in biotechnology and cellular physiology. *Progress in Lipid Research*, 57, 40-54.
- Gupta, V., Gulati, P., Bhagat, N., Dhar, M. S., & Virdi, J. S. (2015). Detection of *Yersinia enterocolitica* in food: an overview. *European Journal of Clinical Microbiology & Infectious Diseases*, 34(4), 641-650.
- Jain, I., Kumar, V., & Satyanarayana, T. (2015). Xylooligosaccharides: an economical prebiotic from agroresidues and their health benefits. *Indian Journal of Experimental Biology*, *53*, 131-142.
- Jain, K. K., Dey, T. B., Kumar, S., & Kuhad, R. C. (2015). Production of thermostable hydrolases (cellulases and xylanase) from *Thermoascusaurantiacus* RCKK: a potential fungus. *Bioprocess and Biosystems Engineering*, 38(4), 787-796.
- Joshi, S., & Satyanarayana, T. (2015). Bioprocess for efficient production of recombinant *Pichia anomala* phytase and its applicability in dephytinizing chick feed and whole wheat flat Indian breads. *Journal of Industrial Microbiology & Biotechnology*, 42(10), 1389-1400.
- Joshi, S., & Satyanarayana, T. (2015). Characteristics and applicability of phytase of the yeast *Pichia anomala* in synthesizing haloperoxidase. *Applied Biochemistry and Biotechnology*, 176(5), 1351-1369.
- Joshi, S., & Satyanarayana, T. (2015). *In vitro* engineering of microbial enzymes with multifarious applications: prospects and perspectives. *Bioresource Technology*, 176, 273-283.
- Kanaujia, P. K., Bajaj, P., Kumar, S., Singhal, N., & Virdi, J. S. (2015). Proteomic analysis of *Yersinia enterocolitica* biovar 1A under iron-rich and iron-poor conditions indicates existence of efficiently regulated mechanisms of iron homeostasis. *Journal of Proteomics*, 124, 39-49.
- Kanaujia, P. K., Bajaj, P., & Virdi, J. S. (2015). Analysis of iron acquisition and storage-related genes in clinical and non-clinical strains of *Yersinia enterocolitica* biovar 1A. *APMIS*, 123(10), 858-866.
- Kumar, D., & Saha, S. (2015). HAT3-mediated acetylation of PCNA precedes PCNA monoubiquitination following exposure to UV radiation in *Leishmania donovani*. *Nucleic Acids Research*, *43*(11), 5423-5441.
- Kumar, S., Jain, K. K., Bhardwaj, K. N., Chakraborty, S., & Kuhad, R. C. (2015). Multiple Genes in a single host: Cost-effective production of bacterial laccase (cotA), pectatelyase (pel), and endoxylanase (xyl) by simultaneous expression and cloning in single vector in *E. coli. PloS One*, 10(12), e0144379.

- Kumar, S., Jain, K. K., Singh, A., Panda, A. K., & Kuhad, R. C. (2015). Characterization of recombinant pectatelyase refolded from inclusion bodies generated in *E. coli* BL21 (DE3). *Protein Expression and Purification*, 110, 43-51.
- Kumar, V., & Satyanarayana, T. (2015). Generation of xylooligosaccharides from microwave irradiated agroresidues using recombinant thermo-alkali-stable endoxylanase of the polyextremophilic bacterium *Bacillus halodurans* expressed in *Pichia pastoris. Bioresource Technology*, 179, 382-389.
- Kumari, A., Baronian, K., Kunze, G., & Gupta, R. (2015). Extracellular expression of YlLip11 with a native signal peptide from *Yarrowia lipolytica* MSR80 in three different yeast hosts. *Protein Expression and Purification*, 110, 138-144.
- Kumari, A., & Gupta, R. (2015). Functional characterisation of novel enantioselective lipase TALipA from *Trichosporon asahii* MSR54: sequence comparison revealed new signature sequence AXSXG among yeast lipases. *Applied Biochemistry and Biotechnology*, 175(1), 360-371.
- Kumari, A., & Gupta, R. (2015). Functional characterization of a novel aspartic acid rich lipase, TALipC, from *Trichosporon asahii* MSR54: solvent-dependent enantio inversion during esterification of 1-phenylethanol. *Biotechnology Letters*, *37*(1), 121-130.
- Mehta, D., & Satyanarayana, T. (2015). Structural elements of thermostability in the maltogenic amylase of *Geobacillus thermoleovorans*. *International Journal of Biological Macromolecules*, 79, 570-576.
- Nisha, M., & Satyanarayana, T. (2015). Characteristics of thermostable amylopullulanase of *Geobacillus thermoleovorans* and its truncated variants. *International Journal of Biological Macromolecules*, 76, 279-291.
- Nisha, M., & Satyanarayana, T. (2015). The role of N1 domain on the activity, stability, substrate specificity and raw starch binding of amylopullulanase of the extreme thermophile *Geobacillus thermoleovorans*. *Applied Microbiology and Biotechnology*, 99(13), 5461-5474.
- Ranjan, B., Singh, B., & Satyanarayana, T. (2015). Characteristics of recombinant phytase (rSt-Phy) of the thermophilic mold *Sporotrichum thermophile* and its applicability in dephytinizing foods. *Applied Biochemistry and Biotechnology*, 177(8), 1753-1766.
- Saran, S., Mukherjee, S., Dalal, J., & Saxena, R. K. (2015). High production of erythritol from *Candida sorbosivorans* SSE-24 and its inhibitory effect on biofilm formation of *Streptococcus mutans*. *Bioresource Technology*, 198, 31-38.
- Shivlata, L., & Satyanarayana, T. (2016). Thermophilic and alkaliphilic Actinobacteria: biology and potential applications. *Actinobacteria in Special and Extreme Habitats: Diversity, Function Roles and Environmental Adaptations*, 8.
- Singh, B., & Satyanarayana, T. (2015). Fungal phytases: characteristics and amelioration of nutritional quality and growth of non-ruminants. *Journal of Animal Physiology and Animal Nutrition*, 99(4), 646-660.
- Singhal, N., Kumar, M., Kanaujia, P. K., & Virdi, J. S. (2015). MALDI-TOF mass spectrometry: an emerging technology for microbial identification and diagnosis. *Frontiers in Microbiology*, *6*, 791.

- Syal, P., & Gupta, R. (2015). Cloning, expression, and biochemical characterization of an enantioselective lipase, YLIP9, from *Yarrowia lipolytica* MSR80. *Applied Biochemistry and Biotechnology*, 176(1), 110-124.
- Tripathi, P., Rawat, G., Yadav, S., & Saxena, R. K. (2015). Shikimic acid, a base compound for the formulation of swine/avian flu drug: statistical optimization, fed-batch and scale up studies along with its application as an antibacterial agent. *Antonie Van Leeuwenhoek*, 107(2), 419-431.
- Verma, V. V., Gupta, R., & Goel, M. (2015). Phylogenetic and evolutionary analysis of functional divergence among gamma glutamyl transpeptidase (GGT) subfamilies. *Biology Direct*, 10(1), 49.

#### 2014

- Arora, J., Goswami, K., & Saha, S. (2014). Characterization of the replication initiator Orc1/Cdc6 from the Archaeon *Picrophilus torridus*. *Journal of Bacteriology*, 196(2), 276-286.
- Bhaduri, A., Misra, R., Maji, A., Bhetaria, P. J., Mishra, S., Arora, G., Singh, L. K., Dhasmana, N., Dubey, N., Virdi, J.S.& Singh, Y. (2014). *Mycobacterium tuberculosis* cyclophilin A uses novel signal sequence for secretion and mimics eukaryotic cyclophilins for interaction with host protein repertoire. *PloS One*, 9(2), e88090.
- Bindal, S., & Gupta, R. (2014).L-Theanine synthesis using  $\gamma$ -glutamyl transpeptidase from *Bacillus licheniformis* ER-15. *Journal of Agricultural and Food Chemistry*, 62(37), 9151-9159.
- Dabral, P., Khera, L., & Kaul, R. (2014). Host proteins associated with Hepatitis C virus encoded NS4A. *VirusDisease*, 25(4), 493-496.
- Deswal, D., Gupta, R., Nandal, P., & Kuhad, R. C. (2014). Fungal pretreatment improves amenability of lignocellulosic material for its saccharification to sugars. *Carbohydrate Polymers*, *99*, 264-269.
- Dhar, M. S., & Virdi, J. S. (2014). Strategies used by *Yersinia enterocolitica* to evade killing by the host: thinking beyond Yops. *Microbes and Infection*, 16(2), 87-95.
- Jain, I., Kumar, V., & Satyanarayana, T. (2014). Applicability of recombinant β-xylosidase from the extremely thermophilic bacterium *Geobacillus thermodenitrificans* in synthesizing alkylxylosides. *Bioresource Technology*, 170, 462-469.
- Joshi, S., & Satyanarayana, T. (2014). Optimization of heterologous expression of the phytase (PPHY) of *Pichia anomala* in *P. pastoris* and its applicability in fractionating allergenic glycinin from soy protein. *Journal of Industrial Microbiology & Biotechnology*, 41(6), 977-987.
- Kumar, V., Jahan, F., Kameswaran, K., Mahajan, R. V., & Saxena, R. K. (2014). Eco-friendly methodology for efficient synthesis and scale-up of 2-ethylhexyl-p-methoxycinnamate using *Rhizopusoryzae* lipase and its biological evaluation. *Journal of Industrial Microbiology* & *Biotechnology*, 41(6), 907-912.
- Kumar, V., & Satyanarayana, T. (2014). Production of thermo-alkali-stable xylanase by a novel polyextremophilic *Bacillushalodurans* TSEV1 in cane molasses medium and its applicability in making whole wheat bread. *Bioprocess and Biosystems Engineering*, 37(6), 1043-1053.
- Kumar, V., Yadav, S., Jahan, F., & Saxena, R. K. (2014). Organic synthesis of maize starch-based polymer using *Rhizopusoryzae* lipase, scale up, and its characterization. *Preparative Biochemistry and Biotechnology*, 44(4), 321-331.

- Kumari, A., & Gupta, R. (2014). Novel strategy of using methyl esters as slow release methanol source during lipase expression by mut+ *Pichia pastoris* X33. *PloS One*, 9(8), e104272.
- Mahajan, R. V., Kumar, V., Rajendran, V., Saran, S., Ghosh, P. C., & Saxena, R. K. (2014). Purification and characterization of a novel and robust L-asparaginase having low-glutaminase activity from *Bacillus licheniformis: in vitro* evaluation of anti-cancerous properties. *PloS One*, 9(6), e99037.
- Mehta, D., & Satyanarayana, T. (2014). Domain C of thermostable α-amylase of *Geobacillus* thermoleovorans mediates raw starch adsorption. Applied Microbiology and Biotechnology, 98(10), 4503-4519.
- Nimesh, H., Sur, S., Sinha, D., Yadav, P., Anand, P., Bajaj, P., Virdi, J.S. & Tandon, V. (2014). Synthesis and biological evaluation of novel bisbenzimidazoles as Escherichia coli topoisomerase IA inhibitors and potential antibacterial agents. *Journal of Medicinal Chemistry*, 57(12), 5238-5257.
- Nisha, M., & Satyanarayana, T. (2014). Characterization and multiple applications of a highly thermostable and Ca2+-independent amylopullulanase of the extreme thermophile *Geobacillus thermoleovorans*. *Applied Biochemistry and Biotechnology*, 174(7), 2594-2615.
- Raghuwanshi, S., Misra, S., & Saxena, R. K. (2014). Treatment of wheat straw using tannase and white-rot fungus to improve feed utilization by ruminants. *Journal of Animal Science and Biotechnology*, 5(1), 13.
- Rastogi, N., Nagpal, N., Alam, H., Pandey, S., Gautam, L., Sinha, M., Shin, K., Manzoor, K., Virdi, J.S., Kaur, P., Sharma, S., & Singh, T.P. (2014). Preparation and antimicrobial action of three tryptic digested functional molecules of bovine lactoferrin. *PloS One*, *9*(3), e90011.
- Sharma, A., Thakur, V. V., Shrivastava, A., Jain, R. K., Mathur, R. M., Gupta, R., & Kuhad, R. C. (2014). Xylanase and laccase based enzymatic kraft pulp bleaching reduces adsorbable organic halogen (AOX) in bleach effluents: A pilot scale study. *Bioresource Technology*, *169*, 96-102.
- Sharma, S., Sharma, K. K., & Kuhad, R. C. (2014). An efficient and economical method for extraction of DNA amenable to biotechnological manipulations, from diverse soils and sediments. *Journal of Applied Microbiology*, 116(4), 923-933.
- Shrivastava, B., Jain, K. K., Kalra, A., & Kuhad, R. C. (2014). Bioprocessing of wheat straw into nutritionally rich and digested cattle feed. *Scientific Reports*, *4*, 6360.
- Singh, D., Sharma, K. K., Dhar, M. S., & Virdi, J. S. (2014). Molecular modeling and docking of novel laccase from multiple serotype of *Yersinia enterocolitica* suggests differential and multiple substrate binding. *Biochemical and Biophysical Research Communications*, 449(1), 157-162.
- Singhal, N., Kumar, M., & Virdi, J. S. (2014). Molecular analysis of β-lactamase genes to understand their differential expression in strains of *Yersinia enterocolitica* biotype 1A. *Scientific Reports*, 4, 5270.
- Srivastava, A., Singhal, N., Goel, M., Virdi, J. S., & Kumar, M. (2014). CBMAR: a comprehensive β-lactamase molecular annotation resource. *Database*, 2014, bau111.
- Srivastava, A., Singhal, N., Goel, M., Virdi, J. S., & Kumar, M. (2014). Identification of family specific fingerprints in  $\beta$ -lactamase families. *The Scientific World Journal*, 2014, 980572.

Yadav, S., Rawat, G., Tripathi, P., & Saxena, R. K. (2014). Dual substrate strategy to enhance butanol production using high cell inoculum and its efficient recovery by pervaporation. *Bioresource Technology*, 152, 377-383.

#### 2013

- Anand, A., Kumar, V., & Satyanarayana, T. (2013). Characteristics of thermostable endoxylanase and  $\beta$ -xylosidase of the extremely thermophilic bacterium Geobacillus thermodenitrificans TSAA1 and its applicability in generating xylooligosaccharides and xylose from agro-residues. *Extremophiles*, 17(3), 357-366.
- Chandna, P., Mallik, S., & Kuhad, R. C. (2013). Assessment of bacterial diversity in agricultural by-product compost by sequencing of cultivated isolates and amplified rDNA restriction analysis. *Applied Microbiology and Biotechnology*, *97*(15), 6991-7003.
- Chandna, P., Mayilraj, S., & Kuhad, R. C. (2013). *Bacillus paraflexus* sp. nov., isolated from compost. *International Journal of Systematic and Evolutionary Microbiology*, 63(12), 4735-4743.
- Chandna, P., Nain, L., Singh, S., & Kuhad, R. C. (2013). Assessment of bacterial diversity during composting of agricultural byproducts. *BMC Microbiology*, *13*(1), 99.
- Dhar, M. S., Gupta, V., & Virdi, J. S. (2013). Detection, distribution and characterization of novel superoxide dismutases from *Yersinia enterocolitica* biovar 1A. *PloS One*, 8(5), e63919.
- Dhar, M. S., Kumar, P., & Virdi, J. S. (2013). Exogenous phage recombinase-independent inactivation of chromosomal genes in *Yersinia enterocolitica*. *Journal of Microbiological Methods*, 95(2), 102-106.
- Dhar, M. S., & Virdi, J. S. (2013). Interaction of *Yersinia enterocolitica* biovar 1A with cultured cells *in vitro* does not reflect the two previously identified clonal groups. *Journal of Medical Microbiology*, 62(12), 1807-1814.
- Gupta, R., Rajput, R., Sharma, R., & Gupta, N. (2013). Biotechnological applications and prospective market of microbial keratinases. *Applied Microbiology and Biotechnology*, *97*(23), 9931-9940.
- Gupta, R., Sharma, R., & Beg, Q. K. (2013). Revisiting microbial keratinases: next generation proteases for sustainable biotechnology. *Critical Reviews in Biotechnology*, 33(2), 216-228.
- Joshi, S., & Satyanarayana, T. (2013). Characteristics and applications of a recombinant alkaline serine protease from a novel bacterium *Bacillus lehensis*. *Bioresource Technology*, *131*, 76-85.
- Khasa, Y. P., Khushoo, A., & Mukherjee, K. J. (2013). Enhancing toxic protein expression in *Escherichia coli* fed-batch culture using kinetic parameters: Human granulocyte-macrophage colony-stimulating factor as a model system. *Journal of Bioscience and Bioengineering*, 115(3), 291-297.
- Kumar, S., Gupta, R., Kumar, G., Sahoo, D., & Kuhad, R. C. (2013).Bioethanol production from *Gracilariaverrucosa*, a red alga, in a biorefinery approach. *Bioresource Technology*, 135, 150-156.
- Kumar, V., & Satyanarayana, T. (2013).Biochemical and thermodynamic characteristics of thermoalkali-stable xylanase from a novel polyextremophilic *Bacillus halodurans* TSEV1. *Extremophiles*, 17(5), 797-808.

- Kumar, V., Syal, P., & Satyanarayana, T. (2013). Highly thermo-halo-alkali-stable  $\beta$ -1, 4-endoxylanase from a novel polyextremophilic strain of *Bacillus halodurans*. *Bioprocess and Biosystems Engineering*, 36(5), 555-565.
- Kumari, A., & Gupta, R. (2013). Phenylalanine to leucine point mutation in oxyanion hole improved catalytic efficiency of Lip12 from *Yarrowia lipolytica*. *Enzyme and Microbial Technology*, 53(6), 386-390.
- Mahajan, R. V., Saran, S., Saxena, R. K., & Srivastava, A. K. (2013). A rapid, efficient and sensitive plate assay for detection and screening of l-asparaginase-producing microorganisms. *FEMS Microbiology Letters*, 341(2), 122-126.
- Mehta, D., & Satyanarayana, T. (2013). Dimerization mediates thermo-adaptation, substrate affinity and transglycosylation in a highly thermostable maltogenic amylase of *Geobacillus thermoleovorans*. *PloS One*, 8(9), e73612.
- Misra, S., Raghuwanshi, S., & Saxena, R. K. (2013). Statistical approach to study the interactive effects of process parameters for enhanced xylitol production by *Candida tropicalis* and its potential for the synthesis of xylitol monoesters. *Food Science and Technology International* 19(6), 535-548.
- Misra, S., Raghuwanshi, S., & Saxena, R. K. (2013). Evaluation of corncob hemicellulosic hydrolysate for xylitol production by adapted strain of *Candida tropicalis*. *Carbohydrate Polymers*, 92(2), 1596-1601.
- Nandal, P., Ravella, S. R., & Kuhad, R. C. (2013). Laccase production by *Coriolopsiscaperata* RCK2011: optimization under solid state fermentation by Taguchi DOE methodology. *Scientific Reports*, *3*, 1386.
- Nisha, M., & Satyanarayana, T. (2013). Characterization of recombinant amylopullulanase (gt-apu) and truncated amylopullulanase (gt-apuT) of the extreme thermophile *Geobacillus thermoleovorans* NP33 and their action in starch saccharification. *Applied Microbiology and Biotechnology*, 97(14), 6279-6292.
- Rajput, R., & Gupta, R. (2013). Thermostable keratinase from *Bacillus pumilus* KS12: Production, chitin crosslinking and degradation of Sup35NM aggregates. *Bioresource Technology*, *133*, 118-126.
- Rajput, R., Verma, V. V., Chaudhary, V., & Gupta, R. (2013). A hydrolytic γ-glutamyl transpeptidase from thermo-acidophilic archaeon *Picrophilus torridus*: binding pocket mutagenesis and transpeptidation. *Extremophiles*, 17(1), 29-41.
- Rawat, G., Tripathi, P., Jahan, F., & Saxena, R. K. (2013). A natural isolate producing shikimic acid: isolation, identification, and culture condition optimization. *Applied Biochemistry and Biotechnology*, 169(8), 2290-2302.
- Rawat, G., Tripathi, P., & Saxena, R. K. (2013). Expanding horizons of shikimic acid. *Applied Microbiology and Biotechnology*, 97(10), 4277-4287.
- Rawat, G., Tripathi, P., Yadav, S., & Saxena, R. K. (2013). An interactive study of influential parameters for shikimic acid production using statistical approach, scale up and its inhibitory action on different lipases. *Bioresource Technology*, 144, 675-679.

- Sharma, A., & Satyanarayana, T. (2013). Characteristics of a high maltose-forming, acid-stable, and Ca2+-independent α-amylase of the acidophilic *Bacillus acidicola*. *Applied Biochemistry and Biotechnology*, 171(8), 2053-2064.
- Sharma, A., & Satyanarayana, T. (2013). Structural and biochemical features of acidic α-amylase of Bacillus acidicola. *International Journal of Biological Macromolecules*, 61, 416-423.
- Sharma, A., & Satyanarayana, T. (2013). Comparative genomics of *Bacillus* species and its relevance in industrial microbiology. *Genomics Insights*, 6, 25.
- Sharma, K. K., Shrivastava, B., Sastry, V. R. B., Sehgal, N., & Kuhad, R. C. (2013). Middle-redox potential laccase from *Ganoderma* sp.: its application in improvement of feed for monogastric animals. *Scientific Reports*, *3*, 1299.
- Tripathi, P., Rawat, G., Yadav, S., & Saxena, R. K. (2013). Fermentative production of shikimic acid: a paradigm shift of production concept from plant route to microbial route. *Bioprocess and Biosystems Engineering*, 36(11), 1665-1673.
- Verma, D., Anand, A., & Satyanarayana, T. (2013). Thermostable and alkalistable endoxylanase of the extremely thermophilic bacterium *Geobacillus thermodenitrificans* TSAA1: cloning, expression, characteristics and its applicability in generating xylooligosaccharides and fermentable sugars. *Applied Biochemistry and Biotechnology*, 170(1), 119-130.
- Verma, D., Kawarabayasi, Y., Miyazaki, K., & Satyanarayana, T. (2013). Cloning, expression and characteristics of a novel alkalistable and thermostable xylanase encoding gene (Mxyl) retrieved from compost-soil metagenome. *PLoS One*, 8(1), e52459.
- Verma, D., & Satyanarayana, T. (2013). Production of cellulase-free xylanase by the recombinant *Bacillus subtilis* and its applicability in paper pulp bleaching. *Biotechnology Progress*, 29(6), 1441-1447.
- Kumar, V., Verma, D., & Satyanarayana, T. (2013). Extremophilic bacterial xylanases: production, characteristics and applications. *Current Biotechnology*, *2*(4), 380-399.

#### 2012

- Anand, P., & Saxena, R. K. (2012). A novel thin-layer chromatography method to screen 1, 3-propanediol producers. *Journal of Industrial Microbiology & Biotechnology*, 39(11), 1713-1718.
- Anand, P., & Saxena, R. K. (2012). A comparative study of solvent-assisted pretreatment of biodiesel derived crude glycerol on growth and 1, 3-propanediol production from *Citrobacter freundii*. *New Biotechnology*, 29(2), 199-205.
- Deswal, D., Gupta, R., & Kuhad, R. C. (2012). Enhanced exoglucanase production by brown rot fungus *Fomitopsis* sp. RCK2010 and its application for cellulose saccharification. *Applied Biochemistry and Biotechnology*, 168(7), 2004-2016.
- Deswal, D., Sharma, A., Gupta, R., & Kuhad, R. C. (2012). Application of lignocellulolytic enzymes produced under solid state cultivation conditions. *Bioresource Technology*, *115*, 249-254.
- Diwaniyan, S., Sharma, K. K., & Kuhad, R. C. (2012). Laccase from an alkalitolerantbasidiomycetes *Crinipellis* sp. RCK-1: Production optimization by response surface methodology. *Journal of Basic Microbiology*, *52*(4), 397-407.

- Gupta, R., Kumar, S., Gomes, J., & Kuhad, R. C. (2012). Kinetic study of batch and fed-batch enzymatic saccharification of pretreated substrate and subsequent fermentation to ethanol. *Biotechnology for Biofuels*, 5(1), 16.
- Jahan, F., Kumar, V., Rawat, G., & Saxena, R. K. (2012). Production of microbial cellulose by a bacterium isolated from fruit. *Applied Biochemistry and Biotechnology*, 167(5), 1157-1171.
- Kuhad, R. C. (2012). Microbes and their role in sustainable development. *Indian Journal of Microbiology*, 52(2), 309-313.
- Kumar, D., Kumar, D., & Saha, S. (2012). A highly basic sequence at the N-terminal region is essential for targeting the DNA replication protein ORC1 to the nucleus in *Leishmania donovani*. *Microbiology*, 158(7), 1775-1782.
- Kumar, D., Rajanala, K., Minocha, N., & Saha, S. (2012). Histone H4 lysine 14 acetylation in *Leishmania donovani* is mediated by the MYST-family protein HAT4. *Microbiology*, *158*(2), 328-337.
- Kumar, P., & Virdi, J. S. (2012). Identification and distribution of putative virulence genes in clinical strains of *Yersinia enterocolitica* biovar 1A by suppression subtractive hybridization. *Journal of Applied Microbiology*, 113(5), 1263-1272.
- Kumari, A., & Gupta, R. (2012). Extracellular expression and characterization of thermostable lipases, LIP8, LIP14 and LIP18, from *Yarrowia lipolytica*. *Biotechnology Letters*, *34*(9), 1733-1739.
- Kumari, A., Verma, V. V., & Gupta, R. (2012). Comparative biochemical characterization and *in silico* analysis of novel lipases Lip11 and Lip12 with Lip2 from *Yarrowia lipolytica*. *World Journal of Microbiology and Biotechnology*, 28(11), 3103-3111.
- Mahajan, R. V., Saran, S., Kameswaran, K., Kumar, V., & Saxena, R. K. (2012). Efficient production of L-asparaginase from *Bacillus licheniformis* with low-glutaminase activity: optimization, scale up and acrylamide degradation studies. *Bioresource Technology*, 125, 11-16.
- Mallik, S., Virdi, J. S., & Johri, A. K. (2012). Proteomic analysis of arsenite—mediated multiple antibiotic resistance in *Yersinia enterocolitica* biovar 1A. *Journal of Basic Microbiology*, 52(3), 306-313.
- Misra, S., Raghuwanshi, S., Gupta, P., Dutt, K., & Saxena, R. K. (2012). Fermentation behaviour of osmophilic yeast *Candida tropicalis* isolated from the nectar of *Hibiscus rosasinensis* flowers for xylitol production. *Antonie van Leeuwenhoek*, 101(2), 393-402.
- Misra, S., Raghuwanshi, S., Gupta, P., & Saxena, R. K. (2012). Examine growth inhibition pattern and lactic acid production in *Streptococcus mutans* using different concentrations of xylitol produced from *Candida tropicalis* by fermentation. *Anaerobe*, 18(3), 273-279.
- Misra, S., Raghuwanshi, S., & Saxena, R. K. (2012). Fermentation behaviour of an osmotolerant yeast *D. hansenii* for Xylitol production. *Biotechnology Progress*, 28(6), 1457-1465.
- Murty, N. A. R., Tiwary, E., Sharma, R., Nair, N., & Gupta, R. (2012).γ-Glutamyl transpeptidase from *Bacillus pumilus* KS 12: decoupling autoprocessing from catalysis and molecular characterization of N-terminal region. *Enzyme and Microbial Technology*, 50(3), 159-164.

Rajput, R., Tiwary, E., Sharma, R., & Gupta, R. (2012). Swapping of pro-sequences between keratinases of *Bacillus licheniformis* and *Bacillus pumilus*: altered substrate specificity and thermostability. *Enzyme and Microbial Technology*, 51(3), 131-138.

Sharma, A., Kawarabayasi, Y., & Satyanarayana, T. (2012). Acidophilic bacteria and archaea: acid stable biocatalysts and their potential applications. *Extremophiles*, *16*(1), 1-19.

Sharma, A., & Satyanarayana, T. (2012). Production of acid-stable and high-maltose-forming  $\alpha$ -amylase of *Bacillus acidicola* by solid-state fermentation and immobilized cells and its applicability in baking. *Applied Biochemistry and Biotechnology*, 168(5), 1025-1034.

Sharma, A., & Satyanarayana, T. (2012). Cloning and expression of acidstable, high maltose-forming, Ca2+-independent  $\alpha$ -amylase from an acidophile *Bacillus acidicola* and its applicability in starch hydrolysis. *Extremophiles*, 16(3), 515-522.

Sharma, K. K., Shrivastava, B., Nandal, P., Sehgal, N., Sastry, V. R. B., Kalra, A., & Kuhad, R. C. (2012). Nutritional and toxicological assessment of white-rot fermented animal feed. *Indian Journal of Microbiology*, *52*(2), 185-190.

Shrivastava, B., Nandal, P., Sharma, A., Jain, K. K., Khasa, Y. P., Das, T. K.& Kuhad, R. C. (2012). Solid state bioconversion of wheat straw into digestible and nutritive ruminant feed by *Ganoderma* sp. rckk02. *Bioresource Technology*, 107, 347-351.

Verma, D., & Satyanarayana, T. (2012). Cloning, expression and applicability of thermo-alkali-stable xylanase of *Geobacillus thermoleovorans* in generating xylooligosaccharides from agroresidues. *Bioresource Technology*, 107, 333-338.

Verma, D., & Satyanarayana, T. (2012). Molecular approaches for ameliorating microbial xylanases. *Bioresource Technology*, 117, 360-367.

#### **EDITED BOOKS (2012 ONWARDS):**

#### 2013

Biotechnology for environmental management and resource recovery.R. C. Kuhad & A. Singh (Eds.). Germany: Springer Verlag. (ISBN 978-81-322-0876-1).

*Thermophilic Microbes in Environmental and Industrial Biotechnology*. T. Satyanarayana, J. Littlechild & Y. J. Kawarabayasi (Eds.). Netherland: Springer. (ISBN 978-94-007-5899-5).

#### 2012

*Microorganisms in Environmental Management*. T. Satyanarayana, B. N. Johri & A. Prakash (Eds.). Netherlands: Springer. (ISBN 978-94-007-2229-3).

*Microorganisms in Sustainable Agriculture and Biotechnology*. T. Satyanarayana. B. N. Johri & A. Prakash (Eds.). Netherlands: Springer. (ISBN 978-94-007-2214-9).

#### **BOOK CHAPTERS (2012 ONWARDS):**

#### 2017

Joshi, S. & Satyanarayana, T. (2017). Phytase of the unconventional yeast *Pichia anomala*: Production and applicationsIn T. Satyanarayana & G. Kunze (Eds.), *Yeast diversity in human welfare*(pp.371-383). New Delhi: Springer.

Choudhary, V., Vohra, A., Madan, A. & Satyanarayana, T. (2017). Probiotic yeasts in human welfareIn T. Satyanarayana & G. Kunze (Eds.), *Yeast diversity in human welfare*(pp.115-136).New Delhi: Springer.

Adivitiya, Dagar, V. K., & Khasa, Y. P. (2017). Yeast expression systems: Current status and future prospects. In T. Satyanarayana & G. Kunze (Eds.), *Yeast diversity in human welfare*(pp.215-250). New Delhi: Springer

Babbal, Adivitiya, & Khasa, Y. P. (2017). Microbes as biocontrol agents. In V. Kumar, M. Kumar, S. Sharma & R. Prasad (Eds.), *Probiotics and plant health* (pp.507-552). New Delhi: Springer.

#### 2016

Verma, D., & Satyanarayana, T. (2016). Retrieval of xylanase genes from environmental metagenomes by metagenomic approaches. In S. Hameed & Z. Fatima (Eds.), *Biotechnology: Progress and applications* (pp. 19-34). New Delhi: Daya Publishing House.

Singh, B., & Satyanarayana, T. (2016). Potential biotechnological applications of thermophilic moulds. In S.K. Deshmukh, J.K. Misra, J.P. Tewari, &T.Papp (Eds.) *Fungi: Applications and management strategies* (pp. 220-244). London: CRC Press.

#### 2015

Saxena, R. K., Saran, S., Isar, J., &Kaushik, R. (2015). Current status of microbial production, enzymatic regulation and applications of succinic acid. In A. Pandey (Eds.), *Industrial biotechnology and bioengineering, Vol. VB: Production, isolation and purification of industrial products.* USA: Elsevier.

Singh, B., & Satyanarayana, T. (2015). Ubiquitous occurrence of thermophilic moulds in various substrates. In J. K. Mishra, J. P. Tewari, S. K. Deshmukh& C. Vagvolgyi (Eds.), Fungi from different substrates (pp. 201-216). Boca Raton, USA: CRC Press.

Faridi, S., & Satyanarayana, T. (2015). Prospects in biomimetic carbon sequestration. In M. Goel, M. Sudhakar& R. V. Shahi (Eds.), *Carbon capture, storage and utilization* (pp. 167-187). New Delhi: TERI Press.

Verma, D., & Satyanarayana, T. (2015). Novel alkalistable and thermostable xylanase-encoding gene (Mxyl) retrieved from compost-soil metagenome. In K. E. Nelson (ed.), *Encyclopedia of metagenomics* (pp. 548-559). New Delhi: Springer.

Faridi, S., & Satyanarayana, T. (2015).Bioconversion of industrial CO2 emissions into utilizable products.In R. Chandra (Eds.), *Environmental waste management* (pp. 111-156). Boca Raton, USA: CRC Press.

Shrivastava, B., Jain, K. K., Kumar, R., Prusty, S., Kumar, S., Chakraborty, S., Chaudhary, H. S., Puniya, M., & Kuhad, R. C. (2015). 'Omics' approaches to understand and manipulate rumen microbial function. In A. K. Puniya, R. Singh, & D.N. Kamra (Eds.), *Rumen microbiology: From evolution to revolution* (pp. 213-220). New Delhi: Springer India.

#### 2014

Dey, T. B., Rathore, I. S., Kuhad, R. C. (2014). Solid-state fermentation for microbial production of potent antioxidant phenolics from cereals: An emerging biotechnology. In R. C. Sobti, P. Sharma & S. Puri (Eds.), *Emerging trends in microbial Biotechnology* (pp. 11-34). Delhi: Narendra Publishing House.

Singh, A., Hamme, J. D. V., Kuhad R. C., Parmar N., & Ward, O. P. (2014). Subsurface petroleum microbiology. In N. Parmar& A. Singh (Eds.), *Geomicrobiology and biogeochemistry: Soil biology*. Germmany: Springer Verlag.

Kaur, P., Joshi, S., & Satyanarayana, T. (2014). *Psychrophilic and psychrotolerant mycelial fungi* (pp. 112-122). Kavaka.

Rohatgi, B., & Satyanarayana, T. (2014). *Extremophilic fungal chitinases: Properties and perspectives* (pp. 78-86). Kavaka.

Arora, H., Singh, B., & Satyanarayana, T. (2014). *Potential biotechnological applications of phytases from thermophilic moulds* (pp. 69-77). Kavaka.

Singh, B., & Satyanarayana, T. (2014). *Thermophilic fungi: Their ecology and biocatalysis* (pp. 37-41). Kavaka.

Singh, B., Kumari, A., & Satyanarayana, T. (2014). Applicability of microbial phytases in plant growth promotion and development. In K. Ramasamy& K. Kumar (Eds.), *Plant-microbe interactions* (pp. 71-85). New Delhi: New India Publishing Agency.

Singh, D., Narang, E., Chutani, P., Kumar, A., Sharma, K.K., Dhar, M., and Virdi JS (2014). Isolation, characterization, and production of bacterial laccase from *Bacillus* sp.In Microbial Diversity and Biotechnology in Food Security (Eds. R.N. Kharwar, R.S. Upadhyay, N.K. Dubey and Raghuvanshi R). Springer, pp.439-450.

Singhal, N., Sharma, S., Singh, N. S., Bajaj, P., & Virdi, J. S. (2014). Characteristics of β-lactamases and their genes in *Yersinia enterocolitica* isolated from India. In R. Lawrence & E. Jayakumar (Eds.), *Antimicrobial resistance: A cause for global concern* (pp. 37-49). New Delhi: Narosa Publishing House.

#### 2013

Sharma, A., Shrivastava, A., Sharma, S., Gupta, R., & Kuhad, R. C. (2013). Microbial pectinases and their applications. In R. C. Kuhad & A. Singh (Eds.), *Biotechnology of* 

- environmental management and resource recovery (pp. 107-124). Germany: Springer Verlag.
- Shukla P., Nigam V., Gupta R., Kuhad R. C., & Singh A. (2013). Sustainable enzyme technology for environment: Biosensors for monitoring of pollutants and toxic compounds. In R. C. Kuhad & A. Singh (Eds.), *Biotechnology of environmental management and resource recovery*. Germany: Springer Verlag. (pp. 69-76).
- Gupta, R., Bhardwaj, K. N., Choudhary, C., Chandna, P., Jain, K. K., Kaur, A., Kumar, S., Shrivastava, B., Ninawe, S., Singh, A., & Kuhad, R. C. (2013). Biofuels: The environment friendly energy carriers. In R. C. Kuhad & A. Singh (Eds.), *Biotechnology of environmental management and resource recovery* (pp. 125-150). Germany: Springer Verlag.
- Gupta, R., Mehta, G., Deswal, D., Sharma, S., Jain, K. K., Devi, N., Khasa, Y. P., & Kuhad, R. C. (2013). Cellulases and their biotechnogical applications. In R. C. Kuhad & A. Singh (Eds.), *Biotechnology of environmental management and resource recovery* (pp. 89-106). Germany: Springer Verlag.
- Kaur, P., Vohra, A., & Satyanarayana, T. (2013). Laboratory and industrial bioreactors for submerged fermentations. In *Fermentation processes engineering in the food industry* (pp. 165-179). Boca Raton, USA: CRC Press
- Kumar, S., Dagar, V. K., Khasa, Y. P., & Kuhad, R. C. (2013).Genetically modified microorganisms (GMOs) for bioremediation. In R. C. Kuhad & A. Singh (Eds.)*Biotechnology for environmental management and resource recovery* (pp. 191-218).Germany: Springer Verlag
- Gupta, R., Tiwary, E., Sharma, R., Rajput, R., & Nair, N. (2013). Microbial keratinases: Diversity and applications. In T. Satyanarayana, J. Littlechild & Y. Kawarabayasi (Eds.), *Thermophilic microbes in environmental and industrial biotechnology* (pp. 881-904.Springer.
- Kumar, S., Satyanarayana, T., & Annapurna, K. (2013).Bioinoculant technology.In A. Kumar, A. Pareek& S. M. Gupta (Eds.), *Biotechnology in medicine and agriculture: Principles and practices* (pp. 586-609). New Delhi: I. K. International Publishing House Pvt. Ltd.
- Satyanarayana, T. (2013). Applicability of phytase of the yeast *Pichia anomala* in ameliorating growth of poultry birds and fishes by managing anti-nutrient phytic acid. In M. V. Deshpande & J. Ruiz-Herrera (Eds.), *Biotechnology beyond borders* (pp. 365-374). Pune: CSIR-NCL.

#### 2012

Singh, B., & Satyanarayana, T. (2012). Thermophilic fungal phytases. In N. S. Atri, R. C. Gupta, M. I. S. Saggao, & V. K. Singhal (Eds.), *Biodiversity evaluation: Botanical perspective* (pp. 95-110). Dehradun, India: Bishen Singh Mahendrapal Singh.

Satyanarayana, T. (2012). *Biotechnological applications of thermostable biocatalysts of thermophilic bacteria* (pp. 28-31). BRSI News Letter.

Kuhad, R. C., Gupta, R., & Khasa, Y. P. (2012). Microbial decolorization of colored industrial effluents. In T. Satyanarayana, B. N. Johri, & A. Prakash (Eds.), *Microorganisms in environmental management* (pp. 787-813). New Delhi: Springer.

Virdi, J. S., Kumar, P., Mallik, S., Bhagat, N., & Gulati, P. (2012). Insights into the genetic relationships between environmental and clinical strains of *Yersinia enterocolitica* biovar 1A.In T. Satyanarayana, B. N. Johri & A. Prakash (Eds.), *Microorganisms in environmental management* (pp. 61-81). New Delhi: Springer.

#### **AWARDS AND DISTINCTIONS:**

#### Prof. R.C. Kuhad

Fellow, National Academy of Sciences, India (FNASc) 2016

Fellow, National Academy of Agricultural Sciences (FNAAS), 2014

Fellow, Biotech Research Society of India (FBRS), 2014

AMI Platinum Jubilee Life Time Achievement Felicitation Award, 2014

#### Prof. J.S. Virdi

DBT-BIRAC Ideathon Awardin the area of Antimicrobial Resistance diagnostics (2016)

BIRAC (DBT)-Nesta (UK) Discovery Awardfor developing a point of care test (POCT) for rapid detection of Antimicrobial Resistance (2016)

Invitrogen Science Hero Best Lab Mentor (University Level) Award(2016)

#### Dr. Rajeev Kaul

Indo-US Raman Research Fellowship Awarded by UGC, 2013

#### Prof. T Satyanarayana

President of the Association of Microbiologists of India, 2015-16.

President of the Mycological Society of India for the year 2014-2015.

Malaviya Memorial award by Biotech Research Society, 2014.

Fellow, Indian Academy of Microbiological Sciences (FAMSc), 2014

Fellow, Andhra Pradesh Academy of Sciences, 2014

# Ph.D. THESES COMPLETED IN LAST 5 YEARS:

S.No.	Year	Name	Thesis titled	
1.	2012	Pinki Anand	Microbial production of 1,3-propandediol: Process optimization, scale up, purification, characterization and potential industrial applications	
2.	2012	Adarsh K. Puri	Carbonsequestration using heterotrophic bacteria	
3.	2012	Bharti Rohatgi	Exochitinase of the thermophilic mould <i>Myceliophthora</i> thermophila	
4.	2012	Rishi Gupta	Bioconversion of plant residues into ethanol	
5.	2012	Pradeep Kumar	Genomic differences between clinical and non-clinical strains of <i>Yersinia enterocolitica</i> isolated from India	
6.	2013	Shailendra Raghuwanshi	Tannase from <i>Penicillium charlesii</i> : Process optimization, purification, characterization, scale up and industrial applications	
7.	2013	Swati Mishra	Development and optimization of a fermentative process for xylitol production from <i>Candida tropicalis</i> : scaleup, purification and applications	
8.	2013	Vinod Kumar	Rhizopus oryzae lipase: process optimization, purification, characterization, scale up and its comparative evaluation with other microbial lipases for industrially important reactions	
9.	2013	Archana Sharma	Production, characterization and applications of acid-stable $\alpha$ -amylase of $\textit{Bacillus acidicola}$	
10.	2013	Digvijay Verma	Retrieval of thermo-alkali-stable xylanase gene through metagenomic approach.	
11.	2013	Vikash Kumar	Xylanase of Bacillus halodurans	
12.	2013	Bhuvanesh Srivastava	Bioconversion of wheat straw into animal feed by solid state fermentation	
13.	2013	Richa Sharma	Keratinases from <i>Pseudomonas aeruginosa</i> KS-1: Characterization and degradation of prion protein Sup 35NM	
14.	2013	Asani Bhaduri	Molecular and biochemical studies on secretory proteins of mycobacteria	
15.	2013	Mahesh S. Dhar	Interaction of strains of two clonal groups of <i>Yersinia</i> enterocolitica with cultured cells in vitro	
16.	2013	Neha Minocha	Leishmania donovani MCM4: Characterization of expression and interaction with PCNA	
17.	2014	Abha Sharma	Enhancing laccase production from <i>Ganoderma lucidium</i> RCK2011 and its applications	
18.	2014	Deepa Deswal	Cellulase from brown-rot fungus <i>Fomitopsis</i> sp. RCK2010 and its application in hydrolysis of lignocellulosic materials for ethanol production	
19.	2014	Preeti Nandal	Bioprocessing for inoculum and laccase production from <i>Coriolopsis</i> caperata RCK2011 and their applications	

21.   2014   Deepika Mehta   Cloning, expression, characterization and application of camplases of Geobacillus thermoleovorans		1	1	
22. 2014   Rinky Rajput   Biochemical and molecular characterization of keratinase from Bacillus pumilus KS12: Degradation of surrogate prion protein Sup35NM	20.	2014	Sonia Sharma	
22.         2014         Rinky Rajput         Biochemical and molecular characterization of keratinase from Bacillus pumilus KS12: Degradation of surrogate prion protein Sup35NM           23.         2014         Devanand Kumar         Identification and characterization of histone acetylases in the protozoan Leishmania donovani           24.         2014         V. Balaji         Expression patterns induced by stress in Mycobacterium tuberculosis: a genome-wide analysis focusing on toxin antitoxin loci           25.         2014         Firdaus Jahan         Bacterial cellulose: Production, properties, scale up and industrial applications           26.         2014         Garima Rawat         Production of shikimic acid from Citrobacter freundii KC466031 - a base compound to formulate drug against swine/avian flu: process optimization, downstream processing, scale up and its industrial applications           27.         2014         Priyanka Tripathi         Shikimic acid-a key ingredient for the formulation of the drug Tamiflu: process optimization, purification, scale up and its potential applications           28.         2014         Richi V.         Production of L-asparaginase with low-glutaminase activity from Bacillus licheniformis: Process optimization, purification, scale up and its evaluation as a potent anti-cancerous molecule using liposomal technology           29.         2014         Sweta Yadav         Biobutanol: A second generation biofuel from Clostridium acetobutylicum KF158795, its process optimization, purification and applications           30. </td <td>21.</td> <td>2014</td> <td>Deepika Mehta</td> <td></td>	21.	2014	Deepika Mehta	
Reratinase from Bacillus pumilus KS12: Degradation of surrogate prion protein Sup35NM	22	2014	Pinky Painut	•
Surrogate prion protein Sup35NM	22.	2014	пінку кајрис	
23.   2014   Devanand Kumar in the protozoan Leishmania donovani   Expression patterns induced by stress in Mycobacterium tuberculosis: a genome-wide analysis focusing on toxin antitoxin loci   25.   2014   Firdaus Jahan   Bacterial cellulose: Production, properties, scale up and industrial applications   26.   2014   Garima Rawat   Production of Shikimic acid from Citrobacter freundii KC466031 - a base compound to formulate drug against swine/avian flu: process optimization, downstream processing, scale up and its industrial applications   27.   2014   Priyanka   Shikimic acid-a key ingredient for the formulation of the drug Tamiflu: process optimization, characterization, scale up and its potential applications   28.   2014   Richi V.   Production of L-asparaginase with low-glutaminase activity from Bacillus licheniformis: Process optimization, purification as a potent anti-cancerous molecule using liposomal technology   29.   2014   Sweta Yadav   Biobutanol: A second generation biofuel from Clostridium acetobutylicum KF158795, its process optimization, purification and applications   30.   2015   Nisha M   Characterization and applications of native and recombinant thermostable amylopullulanase of Geobacillus thermoleovorans   31.   2015   Swati Joshi   Phytase of the yeastPichia anomala: Cloning and expression in Pichia pastoris   33.   2015   Kavish Kumar   Diversity of culturable and non-culturable bacteria from compost   34.   2015   Arti Kumari   Biochemical and molecular characterization of enantioselective lipases from Trichosporon asahii MSR54: their role in biofilm formation   36.   2015   Pawan Kumar   Detection and analysis of iron-acquisition genes and proteins in Yersinia enterocolitica biovar 1A   2015   Priyanka Bajaj   Understanding clonal diversity and molecular mechanisms of β-lactamase mediated antibiotic				,
24.   2014   V. Balaji   Expression patterns induced by stress in Mycobacterium tuberculosis: a genome-wide analysis focusing on toxin antitoxin loci     25.   2014   Firdaus Jahan   Bacterial cellulose: Production, properties, scale up and industrial applications     26.   2014   Garima Rawat   Production of shikimic acid from Citrobacter freundii KC466031 - a base compound to formulate drug against swine/avian flu: process optimization, downstream processing, scale up and its industrial applications     27.   2014   Priyanka   Shikimic acid- a key ingredient for the formulation of the drug Tamiflu: process optimization, purification, characterization, scale up and its potential applications     28.   2014   Richi V.   Production of L-asparaginase with low-glutaminase activity from Bacillus licheniformis: Process optimization, purification, characterization, scale up and its evaluation as a potent anti-cancerous molecule using liposomal technology     29.   2014   Sweta Yadav   Biobutanol: A second generation biofuel from Clostridium acetobutylicum KF158795, its process optimization, purification and applications     30.   2015   Nisha M   Characterization and applications of native and recombinant thermostable amylopullulanase of Geobacillus thermoleovorans     31.   2015   Swati Joshi   Phytase of the yeastPichia anomala: Cloning and expression in Pichia pastoris     32.   2015   Piyush Chandna   Diversity of culturable and non-culturable bacteria from compost     33.   2015   Kavish Kumar   Enhanced cellulase production from a thermophilic mold Thermoaccus aurantiacus RCKK and its applications     34.   2015   Arti Kumari   Biochemical and molecular characterization of enantioselective lipases from Trichosporon asahii   MSR54: their role in biofilm formation     34.   2015   Pawan Kumar   Enhanced cellulase production deversity and molecular mechanisms of β-lactamase mediated antibiotic   Priyanka Bajaj   Understanding clonal diversity and molecular mechanisms of β-lactamase mediated antibiotic	- 22	204.4	5	
24.         2014         V. Balaji         Expression patterns induced by stress in Mycobacterium tuberculosis: a genome-wide analysis focusing on toxin antitoxin loci           25.         2014         Firdaus Jahan         Bacterial cellulose: Production, properties, scale up and industrial applications           26.         2014         Garima Rawat         Production of shikimic acid from Citrobacter freundii KC466031 - a base compound to formulate drug against swine/avian flu: process optimization, downstream processing, scale up and its industrial applications           27.         2014         Priyanka Tripathi         Shikimic acid- a key ingredient for the formulation of the drug Tamiflu: process optimization, purification, characterization, scale up and its potential applications           28.         2014         Richi V. Production of L-asparaginase with low-glutaminase activity from Bacillus licheniformis: Process optimization, purification, characterization, scale up and its evaluation as a potent anti-cancerous molecule using liposomal technology           29.         2014         Sweta Yadav         Biobutanol: A second generation biofuel from Clostridium acetobutylicum KF158795, its process optimization, purification and applications           30.         2015         Nisha M         Characterization and applications of native and recombinant thermostable amylopullulanase of Geobacillus thermoleovorans           31.         2015         Swati Joshi         Phytase of the yeastPichia anomala: Cloning and expression in Pichia pastoris           32.	23.	2014		,
tuberculosis: a genome-wide analysis focusing on toxin antitoxin loci  25. 2014 Firdaus Jahan Bacterial cellulose: Production, properties, scale up and industrial applications  26. 2014 Garima Rawat Production of shikimic acid from Citrobacter freundii KC466031 - a base compound to formulate drug against swine/avian flu: process optimization, downstream processing, scale up and its industrial applications  27. 2014 Priyanka Tripathi Shikimic acid- a key ingredient for the formulation of the drug Tamiflu: process optimization, purification, characterization, scale up and its potential applications  28. 2014 Richi V. Production of L-asparaginase with low-glutaminase activity from Bacillus licheniformis: Process optimization, purification, characterization, scale up and its evaluation as a potent anti-cancerous molecule using liposomal technology  29. 2014 Sweta Yadav Biobutanol: A second generation biofuel from Clostridium acetobutylicum KF158795, its process optimization, purification and applications  30. 2015 Nisha M Characterization and applications of native and recombinant thermostable amylopullulanase of Geobacillus thermoleovorans  31. 2015 Swati Joshi Phytase of the yeastPichia anomala: Cloning and expression in Pichia pastoris  32. 2015 Piyush Chandna Diversity of culturable and non-culturable bacteria from compost  33. 2015 Kavish Kumar Enhanced cellulase production from a thermophilic mold Thermoascus aurantiacus RCKK and its applications of enantioselective lipases from Trichosporon asahii MSR54: their role in biofilm formation  34. 2015 Pawan Kumar Enhanced cellulase production from a thermophilic mold Thermoascus aurantiacus RCKK and its applications of enantioselective lipases from Trichosporon asahii MSR54: their role in biofilm formation  35. 2015 Pawan Kumar Kanaujia Proteins in Yersinia enterocolitica biovar 1A  36. 2015 Priyanka Bajaj Understanding clonal diversity and molecular mechanisms of β-lactamase mediated antibiotic	2.1			
25.   2014   Firdaus Jahan   Bacterial cellulose: Production, properties, scale up and industrial applications	24.	2014	V. Balaji	
25.   2014   Firdaus Jahan   Bacterial cellulose: Production, properties, scale up and industrial applications   Production of shikimic acid from Citrobacter freundii KC466031 - a base compound to formulate drug against swine/avian flu: process optimization, downstream processing, scale up and its industrial applications				
26.   2014   Garima Rawat   Production of shikimic acid from Citrobacter freundii KC466031 - a base compound to formulate drug against swine/avian flu: process optimization, downstream processing, scale up and its industrial applications				
26.   2014   Garima Rawat   Production of shikimic acid from Citrobacter freundii KC466031 - a base compound to formulate drug against swine/avian flu: process optimization, downstream processing, scale up and its industrial applications	25.	2014	Firdaus Jahan	
				• •
against swine/avian flu: process optimization, downstream processing, scale up and its industrial applications  27. 2014 Priyanka Tripathi drug Tamiflu: process optimization, purification, characterization, scale up and its potential applications  28. 2014 Richi V. Production of L-asparaginase with low-glutaminase activity from Bacillus licheniformis: Process optimization, purification, characterization, scale up and its evaluation as a potent anti-cancerous molecule using liposomal technology  29. 2014 Sweta Yadav Biobutanol: A second generation biofuel from Clostridium acetobutylicum KF158795, its process optimization, purification and applications  30. 2015 Nisha M Characterization and applications of native and recombinant thermostable amylopullulanase of Geobacillus thermoleovorans  31. 2015 Swati Joshi Phytase of the yeastPichia anomala: Cloning and expression in Pichia pastoris  32. 2015 Piyush Chandna Diversity of culturable and non-culturable bacteria from compost  33. 2015 Kavish Kumar Enhanced cellulase production from a thermophilic mold Thermoascus aurantiacus RCKK and its applications  34. 2015 Arti Kumari Biochemical and molecular characterization of enantioselective lipases from Trichosporon asahii MSR54: their role in biofilm formation  35. 2015 Pawan Kumar Kanaujia Proteins in Yersinia enterocolitica biovar 1A  36. 2015 Priyanka Bajaj Understanding clonal diversity and molecular mechanisms of β-lactamase mediated antibiotic	26.	2014	Garima Rawat	Production of shikimic acid from Citrobacter
27.   2014   Priyanka   Shikimic acid- a key ingredient for the formulation of the drug Tamiflu: process optimization, purification, characterization, scale up and its potential applications				freundii KC466031 - a base compound to formulate drug
27.   2014   Priyanka   Shikimic acid- a key ingredient for the formulation of the drug Tamiflu: process optimization, purification, characterization, scale up and its potential applications				_ · · · · · · · · · · · · · · · · · · ·
27.2014Priyanka TripathiShikimic acid- a key ingredient for the formulation of the drug Tamiflu: process optimization, purification, characterization, scale up and its potential applications28.2014Richi V.Production of L-asparaginase with low-glutaminase activity from Bacillus licheniformis: Process optimization, purification, characterization, scale up and its evaluation as a potent anti-cancerous molecule using liposomal technology29.2014Sweta YadavBiobutanol: A second generation biofuel from Clostridium acetobutylicum KF158795, its process optimization, purification and applications30.2015Nisha MCharacterization and applications of native and recombinant thermostable amylopullulanase of Geobacillus thermoleovorans31.2015Swati JoshiPhytase of the yeastPichia anomala: Cloning and expression in Pichia pastoris32.2015Piyush ChandnaDiversity of culturable and non-culturable bacteria from compost33.2015Kavish Kumar JainEnhanced cellulase production from a thermophilic mold Thermoascus aurantiacus RCKK and its applications34.2015Arti KumariBiochemical and molecular characterization of enantioselective lipases from Trichosporon asahii MSR54: their role in biofilm formation35.2015Pawan Kumar KanaujiaDetection and analysis of iron-acquisition genes and proteins in Yersinia enterocolitica biovar 1A36.2015Priyanka BajajUnderstanding clonal diversity and molecular mechanisms of β-lactamase mediated antibiotic				downstream processing, scale up and its industrial
Tripathi   Crug Tamiflu: process optimization, purification, characterization, scale up and its potential applications				applications
Characterization, scale up and its potential applications	27.	2014	Priyanka	Shikimic acid- a key ingredient for the formulation of the
28.2014Richi V. MahajanProduction of L-asparaginase with low-glutaminase activity from Bacillus licheniformis: Process optimization, purification, characterization, scale up and its evaluation as a potent anti-cancerous molecule using liposomal technology29.2014Sweta YadavBiobutanol: A second generation biofuel from Clostridium acetobutylicum KF158795, its process optimization, purification and applications30.2015Nisha MCharacterization and applications of native and recombinant thermostable amylopullulanase of Geobacillus thermoleovorans31.2015Swati JoshiPhytase of the yeastPichia anomala: Cloning and expression in Pichia pastoris32.2015Piyush ChandnaDiversity of culturable and non-culturable bacteria from compost33.2015Kavish Kumar Enhanced cellulase production from a thermophilic mold Thermoascus aurantiacus RCKK and its applications34.2015Arti KumariBiochemical and molecular characterization of enantioselective lipases from Trichosporon asahii MSR54: their role in biofilm formation35.2015Pawan Kumar KanaujiaDetection and analysis of iron-acquisition genes and proteins in Yersinia enterocolitica biovar 1A36.2015Priyanka BajajUnderstanding clonal diversity and molecular mechanisms of β-lactamase mediated antibiotic			Tripathi	drug Tamiflu: process optimization, purification,
28.2014Richi V. MahajanProduction of L-asparaginase with low-glutaminase activity from Bacillus licheniformis: Process optimization, purification, characterization, scale up and its evaluation as a potent anti-cancerous molecule using liposomal technology29.2014Sweta YadavBiobutanol: A second generation biofuel from Clostridium acetobutylicum KF158795, its process optimization, purification and applications30.2015Nisha MCharacterization and applications of native and recombinant thermostable amylopullulanase of Geobacillus thermoleovorans31.2015Swati JoshiPhytase of the yeastPichia anomala: Cloning and expression in Pichia pastoris32.2015Piyush ChandnaDiversity of culturable and non-culturable bacteria from compost33.2015Kavish Kumar Enhanced cellulase production from a thermophilic mold Thermoascus aurantiacus RCKK and its applications34.2015Arti KumariBiochemical and molecular characterization of enantioselective lipases from Trichosporon asahii MSR54: their role in biofilm formation35.2015Pawan Kumar KanaujiaDetection and analysis of iron-acquisition genes and proteins in Yersinia enterocolitica biovar 1A36.2015Priyanka BajajUnderstanding clonal diversity and molecular mechanisms of β-lactamase mediated antibiotic				characterization, scale up and its potential applications
Mahajan   activity from Bacillus licheniformis: Process optimization, purification, characterization, scale up and its evaluation as a potent anti-cancerous molecule using liposomal technology	28.	2014	Richi V.	
purification, characterization, scale up and its evaluation as a potent anti-cancerous molecule using liposomal technology  29. 2014 Sweta Yadav Biobutanol: A second generation biofuel from Clostridium acetobutylicum KF158795, its process optimization, purification and applications  30. 2015 Nisha M Characterization and applications of native and recombinant thermostable amylopullulanase of Geobacillus thermoleovorans  31. 2015 Swati Joshi Phytase of the yeastPichia anomala: Cloning and expression in Pichia pastoris  32. 2015 Piyush Chandna Diversity of culturable and non-culturable bacteria from compost  33. 2015 Kavish Kumar Enhanced cellulase production from a thermophilic mold Thermoascus aurantiacus RCKK and its applications  34. 2015 Arti Kumari Biochemical and molecular characterization of enantioselective lipases from Trichosporon asahii MSR54: their role in biofilm formation  35. 2015 Pawan Kumar Detection and analysis of iron-acquisition genes and proteins in Yersinia enterocolitica biovar 1A  36. 2015 Priyanka Bajaj Understanding clonal diversity and molecular mechanisms of β-lactamase mediated antibiotic			Mahajan	, ,
as a potent anti-cancerous molecule using liposomal technology  29. 2014 Sweta Yadav Biobutanol: A second generation biofuel from Clostridium acetobutylicum KF158795, its process optimization, purification and applications  30. 2015 Nisha M Characterization and applications of native and recombinant thermostable amylopullulanase of Geobacillus thermoleovorans  31. 2015 Swati Joshi Phytase of the yeastPichia anomala: Cloning and expression in Pichia pastoris  32. 2015 Piyush Chandna Diversity of culturable and non-culturable bacteria from compost  33. 2015 Kavish Kumar Enhanced cellulase production from a thermophilic mold Thermoascus aurantiacus RCKK and its applications  34. 2015 Arti Kumari Biochemical and molecular characterization of enantioselective lipases from Trichosporon asahii MSR54: their role in biofilm formation  35. 2015 Pawan Kumar Detection and analysis of iron-acquisition genes and proteins in Yersinia enterocolitica biovar 1A  36. 2015 Priyanka Bajaj Understanding clonal diversity and molecular mechanisms of β-lactamase mediated antibiotic			,	
29.2014Sweta YadavBiobutanol: A second generation biofuel from Clostridium acetobutylicum KF158795, its process optimization, purification and applications30.2015Nisha MCharacterization and applications of native and recombinant thermostable amylopullulanase of Geobacillus thermoleovorans31.2015Swati JoshiPhytase of the yeastPichia anomala: Cloning and expression in Pichia pastoris32.2015Piyush ChandnaDiversity of culturable and non-culturable bacteria from compost33.2015Kavish Kumar Enhanced cellulase production from a thermophilic mold Thermoascus aurantiacus RCKK and its applications34.2015Arti Kumari Biochemical and molecular characterization of enantioselective lipases from Trichosporon asahii MSR54: their role in biofilm formation35.2015Pawan Kumar KanaujiaDetection and analysis of iron-acquisition genes and proteins in Yersinia enterocolitica biovar 1A36.2015Priyanka BajajUnderstanding clonal diversity and molecular mechanisms of β-lactamase mediated antibiotic				· ·
29.   2014   Sweta Yadav   Biobutanol: A second generation biofuel from Clostridium acetobutylicum KF158795, its process optimization, purification and applications				
Clostridium acetobutylicum KF158795, its process optimization, purification and applications	29.	2014	Sweta Yadav	
Optimization, purification and applications				
30.   2015   Nisha M   Characterization and applications of native and recombinant thermostable amylopullulanase of Geobacillus thermoleovorans     31.   2015   Swati Joshi   Phytase of the yeastPichia anomala: Cloning and expression in Pichia pastoris     32.   2015   Piyush Chandna   Diversity of culturable and non-culturable bacteria from compost     33.   2015   Kavish Kumar   Enhanced cellulase production from a thermophilic mold Thermoascus aurantiacus RCKK and its applications     34.   2015   Arti Kumari   Biochemical and molecular characterization of enantioselective lipases from Trichosporon asahii MSR54: their role in biofilm formation     35.   2015   Pawan Kumar   Detection and analysis of iron-acquisition genes and proteins in Yersinia enterocolitica biovar 1A     36.   2015   Priyanka Bajaj   Understanding clonal diversity and molecular mechanisms of β-lactamase mediated antibiotic				
recombinant thermostable amylopullulanase of Geobacillus thermoleovorans  31. 2015 Swati Joshi Phytase of the yeastPichia anomala: Cloning and expression in Pichia pastoris  32. 2015 Piyush Chandna Diversity of culturable and non-culturable bacteria from compost  33. 2015 Kavish Kumar Enhanced cellulase production from a thermophilic mold Thermoascus aurantiacus RCKK and its applications  34. 2015 Arti Kumari Biochemical and molecular characterization of enantioselective lipases from Trichosporon asahii MSR54: their role in biofilm formation  35. 2015 Pawan Kumar Detection and analysis of iron-acquisition genes and proteins in Yersinia enterocolitica biovar 1A  36. 2015 Priyanka Bajaj Understanding clonal diversity and molecular mechanisms of β-lactamase mediated antibiotic	30	2015	Nisha M	
of Geobacillus thermoleovorans  31. 2015 Swati Joshi Phytase of the yeastPichia anomala: Cloning and expression in Pichia pastoris  32. 2015 Piyush Chandna Diversity of culturable and non-culturable bacteria from compost  33. 2015 Kavish Kumar Enhanced cellulase production from a thermophilic mold Thermoascus aurantiacus RCKK and its applications  34. 2015 Arti Kumari Biochemical and molecular characterization of enantioselective lipases from Trichosporon asahii MSR54: their role in biofilm formation  35. 2015 Pawan Kumar Detection and analysis of iron-acquisition genes and proteins in Yersinia enterocolitica biovar 1A  36. 2015 Priyanka Bajaj Understanding clonal diversity and molecular mechanisms of β-lactamase mediated antibiotic				• •
<ul> <li>31. 2015 Swati Joshi Phytase of the yeast<i>Pichia anomala</i>: Cloning and expression in <i>Pichia pastoris</i></li> <li>32. 2015 Piyush Chandna Diversity of culturable and non-culturable bacteria from compost</li> <li>33. 2015 Kavish Kumar Enhanced cellulase production from a thermophilic mold <i>Thermoascus aurantiacus</i> RCKK and its applications</li> <li>34. 2015 Arti Kumari Biochemical and molecular characterization of enantioselective lipases from <i>Trichosporon asahii</i> MSR54: their role in biofilm formation</li> <li>35. 2015 Pawan Kumar Kanaujia Detection and analysis of iron-acquisition genes and proteins in <i>Yersinia enterocolitica</i> biovar 1A</li> <li>36. 2015 Priyanka Bajaj Understanding clonal diversity and molecular mechanisms of β-lactamase mediated antibiotic</li> </ul>				, .
expression in <i>Pichia pastoris</i> 32. 2015 Piyush Chandna Diversity of culturable and non-culturable bacteria from compost  33. 2015 Kavish Kumar Enhanced cellulase production from a thermophilic mold <i>Thermoascus aurantiacus</i> RCKK and its applications  34. 2015 Arti Kumari Biochemical and molecular characterization of enantioselective lipases from <i>Trichosporon asahii</i> MSR54: their role in biofilm formation  35. 2015 Pawan Kumar Detection and analysis of iron-acquisition genes and proteins in <i>Yersinia enterocolitica</i> biovar 1A  36. 2015 Priyanka Bajaj Understanding clonal diversity and molecular mechanisms of β-lactamase mediated antibiotic	31	2015	Swati Ioshi	
<ul> <li>32. 2015 Piyush Chandna Diversity of culturable and non-culturable bacteria from compost</li> <li>33. 2015 Kavish Kumar Jain Enhanced cellulase production from a thermophilic mold Thermoascus aurantiacus RCKK and its applications</li> <li>34. 2015 Arti Kumari Biochemical and molecular characterization of enantioselective lipases from Trichosporon asahii MSR54: their role in biofilm formation</li> <li>35. 2015 Pawan Kumar Kanaujia Detection and analysis of iron-acquisition genes and proteins in Yersinia enterocolitica biovar 1A</li> <li>36. 2015 Priyanka Bajaj Understanding clonal diversity and molecular mechanisms of β-lactamase mediated antibiotic</li> </ul>			3.1.4.1.333111	,
Compost   Compost	32	2015	Pivush Chandna	
<ul> <li>33. 2015 Kavish Kumar Jain Enhanced cellulase production from a thermophilic mold Thermoascus aurantiacus RCKK and its applications</li> <li>34. 2015 Arti Kumari Biochemical and molecular characterization of enantioselective lipases from Trichosporon asahii MSR54: their role in biofilm formation</li> <li>35. 2015 Pawan Kumar Kanaujia Detection and analysis of iron-acquisition genes and proteins in Yersinia enterocolitica biovar 1A</li> <li>36. 2015 Priyanka Bajaj Understanding clonal diversity and molecular mechanisms of β-lactamase mediated antibiotic</li> </ul>	52.	2013	i iyasii cilallalla	
Jain   Thermoascus aurantiacus RCKK and its applications     34.   2015   Arti Kumari   Biochemical and molecular characterization of enantioselective lipases from Trichosporon asahii MSR54: their role in biofilm formation     35.   2015   Pawan Kumar Kanaujia   Detection and analysis of iron-acquisition genes and proteins in Yersinia enterocolitica biovar 1A     36.   2015   Priyanka Bajaj   Understanding clonal diversity and molecular mechanisms of β-lactamase mediated antibiotic	33	2015	Kavish Kumar	·
34.2015Arti KumariBiochemical and molecular characterization of enantioselective lipases from Trichosporon asahii MSR54: their role in biofilm formation35.2015Pawan Kumar KanaujiaDetection and analysis of iron-acquisition genes and proteins in Yersinia enterocolitica biovar 1A36.2015Priyanka BajajUnderstanding clonal diversity and molecular mechanisms of β-lactamase mediated antibiotic	33.	2013		·
enantioselective lipases from <i>Trichosporon asahii</i> MSR54: their role in biofilm formation  35. 2015 Pawan Kumar Detection and analysis of iron-acquisition genes and proteins in <i>Yersinia enterocolitica</i> biovar 1A  36. 2015 Priyanka Bajaj Understanding clonal diversity and molecular mechanisms of β-lactamase mediated antibiotic	21	2015		• • • • • • • • • • • • • • • • • • • •
MSR54: their role in biofilm formation  35. 2015 Pawan Kumar Detection and analysis of iron-acquisition genes and proteins in <i>Yersinia enterocolitica</i> biovar 1A  36. 2015 Priyanka Bajaj Understanding clonal diversity and molecular mechanisms of β-lactamase mediated antibiotic	34.	2015	ALU KUIIIdfi	
35.2015Pawan Kumar KanaujiaDetection and analysis of iron-acquisition genes and proteins in Yersinia enterocolitica biovar 1A36.2015Priyanka BajajUnderstanding clonal diversity and molecular mechanisms of β-lactamase mediated antibiotic				· · · · · · · · · · · · · · · · · · ·
Kanaujia proteins in <i>Yersinia enterocolitica</i> biovar 1A  36. 2015 Priyanka Bajaj Understanding clonal diversity and molecular mechanisms of β-lactamase mediated antibiotic	25	2015	Dowers K	
36. 2015 Priyanka Bajaj Understanding clonal diversity and molecular mechanisms of β-lactamase mediated antibiotic	35.	2015		·
mechanisms of β-lactamase mediated antibiotic	2.6	2617	•	
· '	36.	2015	Priyanka Bajaj	,
I resistance among Escherichia coli strains isolated from				·
				resistance among <i>Escherichia coli</i> strains isolated from

			an Indian urban aquatic environment
37.	2016	Jasmine Arora	Characterization of the DNA replication protein Orc1/Cdc6 in the archaeon <i>Picrophilus torridus</i>
38.	2016	Kasturi Goswami	Characterization of MCM helicase from <i>Picrophilus</i> torridus
39.	2016	Jaya Gandhi	Mechanism of Epstein-Barr virus and Kaposi's sarcoma- associated herpes virus:Lytic regulation by modulator of inflammation cyclo-oxygenase
40.	2016	Vikas Kumar	Bioprocess optimization of recombinant human Interleukin-3 (hIL-3) in <i>Escherichia coli</i> and methylotrophic yeast <i>Pichia pastoris</i>
41.	2016	K. Karthikeya	Nitrilase from <i>Rhodococcus pyridinivorans</i> : process optimization, scale up, characterization, immobilization and industrial applications
42.	2017	Sandeep Kumar	Cloning, expression and applications of bacterial pectinase and laccase
43.	2017	Deepak Parashar	Bioprocess development and applications of the recombinant acidstable $\alpha$ -amylase of the bacterium Bacillus acidicola TSAS1
44.	2017	Shazia Faridi	Characteristics and applications of the native and recombinant α-carbonic anhydrase of the polyextremophilic bacterium <i>Bacillus halodurans</i> TSLV1
45.	2017	Himadri Bose	Production, characteristics and applications of γ-carbonic anhydrase of the polyextremophilic bacterium <i>Aeribacillus pallidus</i> TSHB1
46.	2017	L. Shivlata	Production and characteristics of saccharogenic alpha- amylase of the actinobacterium <i>Streptomyces badius</i> DB-1
47.	2017	Lohit Khera	Role of cellular metastasis suppressor Nm23-H1 in Hepatitis C Virus (HCV) Envelope(E1) protein-mediated tumorigenesis
48.	2017	Nirmala Devi	Bioprocess optimization of recombinant human Interleukin-7 (hIL-7) in <i>Escherichia coli</i> and methylotrophic yeast <i>Pichia pastoris</i>

# NUMBER OF STUDENTS RECEIVING JRF/SRF/RA SINCE 2012: 30

Name of Research fellow	Year of enrolment	Duration of fellowship	Type of the fellowship	Granting agency
Ms. Adivitya	2012-13	5 years	JRF	CSIR
Ms. Catherine Skyongzin Paul	2012-13	5 years	JRF	CSIR
Ms. Tanvi Kalra	2012-13	5 years	JRF	UGC
Ms. Udita	2012-13	5 years	JRF	UGC
Mr. N. Somendro Singh	2012-13	5 years	JRF	ICMR
Dr. Neelja Singhal	2012-13	3 years	RA	DST
Mr. Deepak Parashar	2012-13	3 years	JRF	DBT
Mr. K. Karthikeya	2012-13	5 years	JRF	CSIR
Mr. Richi Mahajan	2012-13	5 years	JRF	CSIR
Mr. Sandeep Kumar	2012-13	5 years	JRF	ICMR
Mr. Amandeep Kaur	2012-13	5 years	JRF	DBT
Ms. Aarti Yadav	2013-14	5 years	JRF	ICMR
Ms. Poonam	2013-14	5 years	JRF	CSIR
Ms. Shruti Bindal	2013-14	5 years	INSPIRE- JRF	DST
Mr. Himadri Bose	2013-14	5 years	JRF	DBT
Ms. L. Shivlata	2013-14	5 years	JRF	DBT
Ms. Shazia Faridi	2013-14	5 years	RA	ICMR
Mr. Subhojit Chakraborty	2013-14	5 years	JRF	CSIR
Ms. Shilpa Rohra	2014-15	5 years	JRF	UGC
Ms. Nivedita Gaur	2014-15	3 years	JRF	UGC
Mr. Yogesh Singh	2014-15	5 years	JRF	ICMR
Mr. Devanand Kumar	2014-15	5 years	RA	DBT
Mr. Gaurav Kumar	2014-15	5 years	JRF	CSIR
Dr. Jyotsana Dalal	2014-15	5 years	RA	UGC
Ms. Meenu Saini	2015-16	5 years	JRF	ICMR
Ms. Babbal	2015-16	5 years	JRF	CSIR

Ms. Varshni Sharma	2015-16	5 years	INSPIRE	DST
Ms. Ashima Dua	2015-16	5 years	JRF	CSIR
Ms. Jyoti Pal	2015-16	3 years	JRF	DBT
Mr. Yogesh Kumar	2015-16	5 years	JRF	CSIR

#### **AWARDS RECEIVED BY STUDENTS:**

Babbal: Best poster award during National conference (BESCON-2017) on Biological Engineering in 21st century, held at NSIT, New Delhi, India from September 8-9, 2017 titled "High level soluble expression of recombinant hTNF-alpha in fed batch culture of *E.coli*".

Adivitiya: Dr. Rana Memorial Best Poster Award during 57<sup>th</sup> annual conference of Association of Microbiologists of India, Guwahati University, Guwahati, (Assam) (Nov, 2016)

Adivitiya: First prize in Poster Presentation under "Indigenous Science and Technology", Young Scientists' Conclave as part of the India International Science Festival (2016)

Catherine Paul: Best poster Award at National Science Day, University of Delhi South Campus, Feb 2017

Nivedita Gaur: Best oral paper presentation at Molecular Virology Meeting at Translational Health Sciences and Technology Institute (THSTI), 2017

Udita Chandra: Best poster Award at National Science Day, University of Delhi South Campus, Feb 2016

Lohit Khera and Catherine Paul: Poster Award at VIROCON-2016, the 25<sup>th</sup> annual conference of Indian Virological Society, organized by IIHR Bengaluru from 8-10 Dec, 2016

Catherine Paul and Lohit Khera: Poster Award presented at 57<sup>th</sup> Annual conference of Association of Microbiologists in India, organized by Department of Botany, Guwahati University, Assam, India on Nov 24-27, 2016

Meenu Saini: Best Poster Presentation Award, OMICS International, 7<sup>TH</sup> Indo-global Summit and Expo on Food and Beverages (Oct 2015), New Delhi

Shruti Bindal: Best Oral Presentation Award, OMICS International, 7<sup>th</sup> International Summit and Expo on Food and Beverages (Oct 2015), New Delhi

Arti Kumari: Bursary Award, BIOTRANS (Jul 2013), Manchester, England

Jaya Gandhi: PGIMER Young Scientist Award in Medical Virology in VIROCON-2012 organized by Indian Virological Society at IVRI Mukteswar from 8-10 Nov, 2012.

#### **ALUMNI:**

Name	Current position		
Dr. Rekha Gupta	Associate Professor, Gargi College, Delhi University		
Dr. Kavita Vasdev	Associate Professor, Gargi College Delhi University		
Dr. Prerna Diwan	Associate Professor in RLA College Delhi University		
Dr. Kusum R. Gupta	Associate Professor, RLA College Delhi University		
Dr. Vandana Gupta	Associate Professor, RLA College Delhi University		
Dr. A. Archana	Associate Professor, SSN College Delhi University		
Dr. Sunita Aggarwal	Associate Professor, IHE College Delhi University		
Dr. Nitika Nagpal	Assistant Professor, IHE College Delhi University		
Dr. Ashima Vohra	Associate Professor, IHE College Delhi University		
Dr. Arti Nigam	Associate Professor, IHE College Delhi University		
Dr. Purnima Anand	Assistant Professor, BCAS College Delhi University		
Dr. Ruchi Gulati	Assistant Professor, BCAS College Delhi University		
Dr. Sapna Das Bradoo	Associate Professor, University of Oklahoma, USA		
Dr. Indrajit Sinha	Scientist, Acenzia Inc., Ontario, Canada		
Dr. Itender Singh	Assistant Professor, Washington University, USA		
Dr. Pooja Phogat	Vice President, Kinapse, Gurgaon, Haryana		
Dr. Paresh Gigras	Scientist, Novartis, Singapore		
Dr. Mukesh Kapoor	Scientist E, CFTRI, Mysore, India		
Dr. Sachin Sharma	Welcome Trust-DBT India Alliance Delhi		
Dr. Deepak Nihalini	Research assistant Professor, Univ. of Penn, USA		
Dr. Rajeev K. Kapoor	Assistant Professor, Department of Microbiology, MDU,		
	Rohtak, Haryana		
Dr. K. K. Sharma	Assistant Professor, Department of Microbiology, MDU,		
	Rohtak, Haryana		
Dr. Bijender Singh	Assistant Professor, Department of Microbiology, MDU,		
	Rohtak, Haryana		
Dr. Pooja Gulati	Assistant Professor, Department of Microbiology, MDU,		
	Rohtak, Haryana		
Dr. Parwinder Kaur	Assistant Professor, SSN College Delhi University		
Dr. Namita Gupta	Scientist, Technology board, DST, Delhi		

Dr. Neeru Bhagat	Assistant Professor, Gargi College Delhi University	
Dr. Vikash Kumar	Postdoc Fellow, Univ. of Umea, Sweden	
Dr. Diwakar Kumar	Assistant Professor, Central Univ. Of Assam, Silchar	
Dr. Neha Minocha	Assistant Professor, BCAS College Delhi University	
Dr. Bhuvnesh Srivastava	Panacea Biotech. Delhi	
Dr. Richa Sharma	Assistant Professor, IHE College Delhi University	
Dr. Devanand Kumar	Premas Biotech, Manesar, Haryana	
Dr. Jasmine Arora	Apac Biotech, Gurgaon, Haryana	
Dr. Digvijay Verma	Assistant Professor, BBAU, Lucknow, UP	
Dr. Kasturi Goswami	Smart Analyst, Gurgaon, Haryana	
Dr. Priyanka Bajaj	Postdoc fellow, SCMM, JNU, New Delhi	
Dr. Deepika Mehta	CPCB, Delhi	
Dr. Mahesh S. Dhar	Assistant Professor, Amity University, Noida, UP	
Dr. Sarita Mallik	Assistant Professor, K. S. Vishvavidalya, Gujarat	
Dr. Swati Joshi	Assistant Professor, Central Univ. Of Gujarat, Gandhinagar	
Dr. Deepak Parashar	Premas Biotech, Manesar, Haryana	
Dr. SwetaYadav	Assistant Professor, SSN College Delhi University	
Dr. Vikas Kumar	Premas Biotech, Manesar, Haryana	
Dr. Lohit Khera	Postdoc. Fellow, Weizmann Institute, Israel	

## **FERMENTATION FACILITY**








# **IMAGING FACILITY**



# **VIROLOGY FACILITY**






## **RESEARCH FACILITIES**














## **DEPARTMENT FACULTY AND STAFF**





#### **UGC-SAP SYMPOSIUM**



Prof. Pawan Dhar, JNU, New Delhi



Prof. Umesh Varshney, IISc. Bangalore



Prof. Anirban Basu, NBRC, Manesar



Prof. S.V. Alavandi, CIBA, Chennai

### VISIT TO NATIONAL DAIRY RESEARCH INSTITUTE



### WINNING THE CAMPUS CRICKET TROPHY




## VISIT TO JAIPUR AND UDAIPUR





## **DEPARTMENTAL SPORTS DAY**





# **TEACHER'S DAY**



**YOGA DAY** 



### **SYMPOSIUM**



**SPORTS DAY** 

